Product Datasheet

AP-2 gamma Antibody (S03-8I2) NBP3-14996-100ul

Unit Size: 100 ul

Store at 4C short term. Aliquot and store at -20C long term. Avoid freeze-thaw cycles.

www.novusbio.com



technical@novusbio.com

Protocols, Publications, Related Products, Reviews, Research Tools and Images at: www.novusbio.com/NBP3-14996

Updated 4/15/2024 v.20.1

Earn rewards for product reviews and publications.

Submit a publication at www.novusbio.com/publications
Submit a review at www.novusbio.com/reviews/destination/NBP3-14996



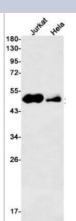
NBP3-14996-100ul

AP-2 gamma Antibody (S03-8I2)

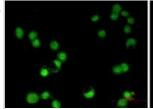
AP-2 gamma Antibody (503-612)	
Product Information	
100 ul	
Please see the vial label for concentration. If unlisted please contact technical services.	
Store at 4C short term. Aliquot and store at -20C long term. Avoid freeze-thaw cycles.	
Monoclonal	
S03-8I2	
0.01% Sodium Azide	
IgG	
Affinity purified	
50mM Tris-Glycine (pH 7.4), 0.15M NaCl, 40% Glycerol, 0.05% BSA	
49 kDa	
Product Description	
Rabbit	
TFAP2C	
Human	
Recombinant protein of human AP-2 gamma (Uniprot#: Q92754)	
Product Application Details	
Western Blot, ELISA, Immunocytochemistry/ Immunofluorescence, Immunohistochemistry, Immunohistochemistry-Paraffin	
Western Blot, ELISA 1:100-1:2000, Immunohistochemistry 1:10-1:500, Immunocytochemistry/ Immunofluorescence, Immunohistochemistry-Paraffin 1:10-1:500	

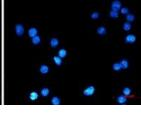
Images

Western Blot: AP-2 gamma Antibody (S03-8I2) [NBP3-14996] - Western blot detection of AP-2 gamma in Jurkat, Hela cell lysates using TFAP2C/AP-2 gamma Rabbit mAb (1:500 diluted). Predicted band size: 49kDa. Observed band size: 49kDa.



Immunocytochemistry/Immunofluorescence: AP-2 gamma Antibody (S03 -8I2) [NBP3-14996] - Immunofluorescence of AP-2 gamma (green) in MCF-7 using TFAP2C/AP-2 gamma antibody at dilution 1/20, and DAPI (blue)







Novus Biologicals USA

10730 E. Briarwood Avenue Centennial, CO 80112

USA

Phone: 303.730.1950 Toll Free: 1.888.506.6887

Fax: 303.730.1966

nb-customerservice@bio-techne.com

Bio-Techne Canada

21 Canmotor Ave Toronto, ON M8Z 4E6

Canada

Phone: 905.827.6400 Toll Free: 855.668.8722 Fax: 905.827.6402

canada.inquires@bio-techne.com

Bio-Techne Ltd

19 Barton Lane Abingdon Science Park Abingdon, OX14 3NB, United Kingdom

Phone: (44) (0) 1235 529449 Free Phone: 0800 37 34 15 Fax: (44) (0) 1235 533420 info.EMEA@bio-techne.com

General Contact Information

www.novusbio.com

Technical Support: nb-technical@bio-

techne.com

Orders: nb-customerservice@bio-techne.com

General: novus@novusbio.com

Products Related to NBP3-14996-100ul

HAF008 Goat anti-Rabbit IgG Secondary Antibody [HRP]

NB7160 Goat anti-Rabbit IgG (H+L) Secondary Antibody [HRP]

NBP2-24891 Rabbit IgG Isotype Control

H00007022-Q01-10ug Recombinant Human AP-2 gamma GST (N-Term) Protein

Limitations

This product is for research use only and is not approved for use in humans or in clinical diagnosis. Primary Antibodies are guaranteed for 1 year from date of receipt.

For more information on our 100% guarantee, please visit www.novusbio.com/guarantee

Earn gift cards/discounts by submitting a review: www.novusbio.com/reviews/submit/NBP3-14996

Earn gift cards/discounts by submitting a publication using this product: www.novusbio.com/publications

