Product Datasheet

SF-1/NR5A1/Steroidogenic Factor 1 Antibody (NR5A1/3397) NBP3-07806-100ug

Unit Size: 100 ug

Store at 4C.

www.novusbio.com



technical@novusbio.com

Protocols, Publications, Related Products, Reviews, Research Tools and Images at: www.novusbio.com/NBP3-07806

Updated 7/16/2024 v.20.1

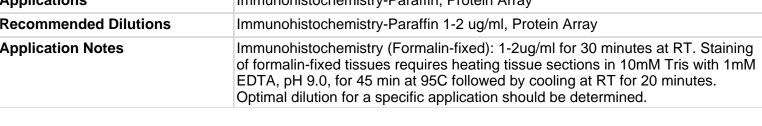
Earn rewards for product reviews and publications.

Submit a publication at www.novusbio.com/publications Submit a review at www.novusbio.com/reviews/destination/NBP3-07806



NBP3-07806-100ug

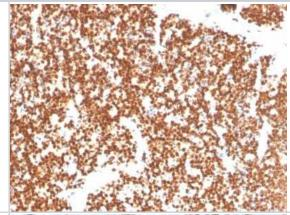
SF-1/NR5A1/Steroidogenic Factor 1 Antibody (NR5A1/3397)	
Product Information	
Unit Size	100 ug
Concentration	0.2 mg/ml
Storage	Store at 4C.
Clonality	Monoclonal
Clone	NR5A1/3397
Preservative	0.05% Sodium Azide
Isotype	IgG2b Kappa
Purity	Protein A or G purified
Buffer	10 mM PBS with 0.05% BSA
Target Molecular Weight	53 kDa
Product Description	
Description	200ug/ml of antibody purified from Bioreactor Concentrate by Protein A or G. Prepared in 10 mM PBS with 0.05% BSA & 0.05% azide. Also available WITHOUT BSA & azide at 1.0 mg/ml. (NBP3-08624) Antibody with azide - store at 2 to 8C. Antibody without azide - store at -20 to -80 C.
Host	Mouse
Gene ID	2516
Gene Symbol	NR5A1
Species	Human
Immunogen	Recombinant fragment (around aa220-461) of human SF-1/NR5A1/Steroidogenic Factor 1 protein (Uniprot: Q13285)
Product Application Details	
Applications	Immunohistochemistry-Paraffin, Protein Array
Recommended Dilutions	Immunohistochemistry-Paraffin 1-2 ug/ml, Protein Array
Application Notes	Immunohistochemistry (Formalin-fixed): 1-2ug/ml for 30 minutes at RT. Staining of formalin-fixed tissues requires heating tissue sections in 10mM Tris with 1mM



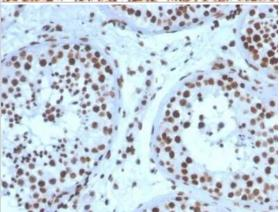


Images


Immunohistochemistry-Paraffin: SF-1/NR5A1/Steroidogenic Factor 1 Antibody (NR5A1/3397) [NBP3-07806] - Formalin-fixed, paraffinembedded human thymus stained with SF-1/NR5A1/Steroidogenic Factor 1 Mouse Monoclonal Antibody (NR5A1/3397).



Immunohistochemistry-Paraffin: SF-1/NR5A1/Steroidogenic Factor 1 Antibody (NR5A1/3397) [NBP3-07806] - Formalin-fixed, paraffinembedded human testis stained with SF-1/NR5A1/Steroidogenic Factor 1 Mouse Monoclonal Antibody (NR5A1/3397).



Protein Array: SF-1/NR5A1/Steroidogenic Factor 1 Antibody (NR5A1/3397) [NBP3-07806] - Analysis of Protein Array containing >19,000 full-length human proteins using SF-1/NR5A1/Steroidogenic Factor 1 Mouse Monoclonal Antibody (NR5A1/3397).





Novus Biologicals USA

10730 E. Briarwood Avenue Centennial, CO 80112

USA

Phone: 303.730.1950 Toll Free: 1.888.506.6887

Fax: 303.730.1966

nb-customerservice@bio-techne.com

Bio-Techne Canada

21 Canmotor Ave Toronto, ON M8Z 4E6

Canada

Phone: 905.827.6400 Toll Free: 855.668.8722 Fax: 905.827.6402

canada.inquires@bio-techne.com

Bio-Techne Ltd

19 Barton Lane Abingdon Science Park Abingdon, OX14 3NB, United Kingdom Phone: (44) (0) 1235 529449

Free Phone: 0800 37 34 15 Fax: (44) (0) 1235 533420 info.EMEA@bio-techne.com

General Contact Information

www.novusbio.com

Technical Support: nb-technical@bio-

techne.com

Orders: nb-customerservice@bio-techne.com

General: novus@novusbio.com

Products Related to NBP3-07806-100ug

HAF007 Goat anti-Mouse IgG Secondary Antibody [HRP]

NB720-B Rabbit anti-Mouse IgG (H+L) Secondary Antibody [Biotin]
NBP1-43317-0.5mg Mouse IgG2b Kappa Light Chain Isotype Control (MG2b)

H00002516-P01-10ug Recombinant Human SF-1/NR5A1/Steroidogenic Factor 1 GST (N-

Term) Protein

Limitations

This product is for research use only and is not approved for use in humans or in clinical diagnosis. Primary Antibodies are guaranteed for 1 year from date of receipt.

For more information on our 100% guarantee, please visit www.novusbio.com/guarantee

Earn gift cards/discounts by submitting a review: www.novusbio.com/reviews/submit/NBP3-07806

Earn gift cards/discounts by submitting a publication using this product: www.novusbio.com/publications

