# **Product Datasheet**

# alpha 2-Macroglobulin Antibody (A2M/3623) NBP3-07710-100ug

Unit Size: 100 ug Store at 4C.

www.novusbio.com



technical@novusbio.com

Protocols, Publications, Related Products, Reviews, Research Tools and Images at: www.novusbio.com/NBP3-07710

Updated 7/16/2024 v.20.1

Earn rewards for product reviews and publications.

Submit a publication at www.novusbio.com/publications
Submit a review at www.novusbio.com/reviews/destination/NBP3-07710



# NBP3-07710-100ug

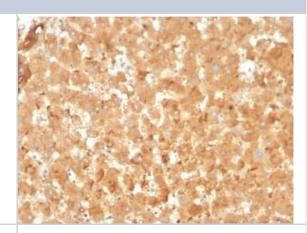
alpha 2-Macroglobulin Antibody (A2M/3623)	
Product Information	
Unit Size	100 ug
Concentration	0.2 mg/ml
Storage	Store at 4C.
Clonality	Monoclonal
Clone	A2M/3623
Preservative	0.05% Sodium Azide
Isotype	IgG1 Kappa
Purity	Protein A or G purified
Buffer	10 mM PBS with 0.05% BSA
Target Molecular Weight	185 kDa
<b>Product Description</b>	
Description	200ug/ml of antibody purified from Bioreactor Concentrate by Protein A or G.
	Prepared in 10 mM PBS with 0.05% BSA & 0.05% azide. Also available WITHOUT BSA & azide at 1.0 mg/ml. (NBP3-08689)  Antibody with azide - store at 2 to 8C. Antibody without azide - store at -20 to -80C.
Host	WITHOUT BSA & azide at 1.0 mg/ml. (NBP3-08689)  Antibody with azide - store at 2 to 8C. Antibody without azide - store at -20 to
Host Gene ID	WITHOUT BSA & azide at 1.0 mg/ml. (NBP3-08689)  Antibody with azide - store at 2 to 8C. Antibody without azide - store at -20 to -80C.
	WITHOUT BSA & azide at 1.0 mg/ml. (NBP3-08689)  Antibody with azide - store at 2 to 8C. Antibody without azide - store at -20 to -80C.  Mouse
Gene ID	WITHOUT BSA & azide at 1.0 mg/ml. (NBP3-08689)  Antibody with azide - store at 2 to 8C. Antibody without azide - store at -20 to -80C.  Mouse  2
Gene ID Gene Symbol	WITHOUT BSA & azide at 1.0 mg/ml. (NBP3-08689)  Antibody with azide - store at 2 to 8C. Antibody without azide - store at -20 to -80C.  Mouse  2  A2M
Gene ID Gene Symbol Species	WITHOUT BSA & azide at 1.0 mg/ml. (NBP3-08689)  Antibody with azide - store at 2 to 8C. Antibody without azide - store at -20 to -80C.  Mouse  2  A2M  Human  Human  Human recombinant alpha 2-Macroglobulin protein fragment (around aa 604-
Gene ID Gene Symbol Species Immunogen	WITHOUT BSA & azide at 1.0 mg/ml. (NBP3-08689)  Antibody with azide - store at 2 to 8C. Antibody without azide - store at -20 to -80C.  Mouse  2  A2M  Human  Human  Human recombinant alpha 2-Macroglobulin protein fragment (around aa 604-

Product Application Details	
Applications	Immunohistochemistry-Paraffin, Protein Array
Recommended Dilutions	Immunohistochemistry-Paraffin 1-2 ug/ml, Protein Array
Application Notes	Immunohistochemistry (Formalin-fixed): 1-2ug/ml for 30 minutes at RT. Staining of formalin-fixed tissues requires heating tissue sections in 10mM Tris with 1mM EDTA, pH 9.0, for 45 min at 95C followed by cooling at RT for 20 minutes. Optimal dilution for a specific application should be determined.

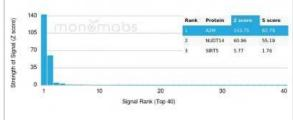


#### **Images**

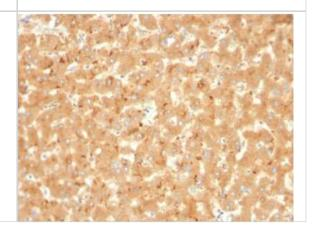
Immunohistochemistry-Paraffin: alpha 2-Macroglobulin Antibody (A2M/3623) [NBP3-07710] - Formalin-fixed, paraffin-embedded human liver stained with alpha 2-Macroglobulin Mouse Monoclonal Antibody (A2M/3623).



Protein Array: alpha 2-Macroglobulin Antibody (A2M/3623) [NBP3-07710] - Analysis of Protein Array containing more than 19,000 full-length human proteins using alpha 2-Macroglobulin Mouse Monoclonal Antibody (A2M/3623).



Immunohistochemistry-Paraffin: alpha 2-Macroglobulin Antibody (A2M/3623) [NBP3-07710] - Formalin-fixed, paraffin-embedded human liver stained with alpha 2-Macroglobulin Mouse Monoclonal Antibody (A2M/3623).





### Novus Biologicals USA

10730 E. Briarwood Avenue Centennial, CO 80112

USA

Phone: 303.730.1950 Toll Free: 1.888.506.6887

Fax: 303.730.1966

nb-customerservice@bio-techne.com

#### **Bio-Techne Canada**

21 Canmotor Ave Toronto, ON M8Z 4E6

Canada

Phone: 905.827.6400 Toll Free: 855.668.8722 Fax: 905.827.6402

canada.inquires@bio-techne.com

#### **Bio-Techne Ltd**

19 Barton Lane Abingdon Science Park Abingdon, OX14 3NB, United Kingdom Phone: (44) (0) 1235 529449

Free Phone: 0800 37 34 15 Fax: (44) (0) 1235 533420 info.EMEA@bio-techne.com

#### **General Contact Information**

www.novusbio.com

Technical Support: nb-technical@bio-

techne.com

Orders: nb-customerservice@bio-techne.com

General: novus@novusbio.com

## Products Related to NBP3-07710-100ug

HAF007 Goat anti-Mouse IgG Secondary Antibody [HRP]

NB720-B Rabbit anti-Mouse IgG (H+L) Secondary Antibody [Biotin]

NBP1-43319-0.5mg Mouse IgG1 Kappa Isotype Control (P3.6.2.8.1)

NBP1-85491PEP alpha 2-Macroglobulin Recombinant Protein Antigen

#### Limitations

This product is for research use only and is not approved for use in humans or in clinical diagnosis. Primary Antibodies are guaranteed for 1 year from date of receipt.

For more information on our 100% guarantee, please visit www.novusbio.com/guarantee

Earn gift cards/discounts by submitting a review: www.novusbio.com/reviews/submit/NBP3-07710

Earn gift cards/discounts by submitting a publication using this product: www.novusbio.com/publications

