Product Datasheet

TRAILR3/TNFRSF10C Antibody (TR3.06) - BSA Free NBP2-80071

Unit Size: 100 ug

Store at 4C short term. Aliquot and store at -20C long term. Avoid freeze-thaw cycles.

www.novusbio.com



technical@novusbio.com

Protocols, Publications, Related Products, Reviews, Research Tools and Images at: www.novusbio.com/NBP2-80071

Updated 4/3/2022 v.20.1

Earn rewards for product reviews and publications.

Submit a publication at www.novusbio.com/publications Submit a review at www.novusbio.com/reviews/destination/NBP2-80071



NBP2-80071

TRAIL R3/TNFRSF10C Antibody (TR3 06) - BSA Free

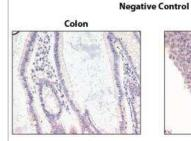
TRAILR3/TNFRSF10C Antibody (TR3.06) - BSA Free	
Product Information	
Unit Size	100 ug
Concentration	1 mg/ml
Storage	Store at 4C short term. Aliquot and store at -20C long term. Avoid freeze-thaw cycles.
Clonality	Monoclonal
Clone	TR3.06
Preservative	0.02% Sodium Azide
Isotype	IgG1
Purity	Protein G purified
Buffer	PBS containing 10% glycerol
Product Description	
Host	Mouse
Gene ID	8794
Gene Symbol	TNFRSF10C
Species	Human
Specificity/Sensitivity	Recognizes human TRAILR3/TNFRSF10C. Does not cross-react with human TRAIL-R1, -R2 or -R4.
Immunogen	Recombinant human TRAILR3/TNFRSF10C (DcR1).
Product Application Details	
Applications	Flow Cytometry, Immunohistochemistry, Immunohistochemistry-Paraffin
Recommended Dilutions	Flow Cytometry, Immunohistochemistry 20 ug/mL, Immunohistochemistry-

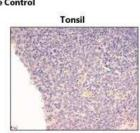
- J	
Product Application Details	
Applications	Flow Cytometry, Immunohistochemistry, Immunohistochemistry-Paraffin
Recommended Dilutions	Flow Cytometry, Immunohistochemistry 20 ug/mL, Immunohistochemistry- Paraffin 20 ug/mL



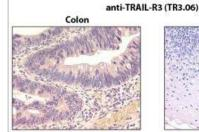
Images

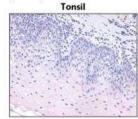
Immunohistochemistry-Paraffin: TRAILR3/TNFRSF10C Antibody (TR3.06) [NBP2-80071] - Negative control.





Immunohistochemistry-Paraffin: TRAILR3/TNFRSF10C Antibody (TR3.06) [NBP2-80071] - Immunohistochemistry detection of endogenous TRAIL-R3 in paraffin-embedded human carcinoma tissues (colon, tonsil) using mAb to TRAIL-R3 (TR3.06).







Novus Biologicals USA

10730 E. Briarwood Avenue Centennial, CO 80112

USA

Phone: 303.730.1950 Toll Free: 1.888.506.6887

Fax: 303.730.1966

nb-customerservice@bio-techne.com

Bio-Techne Canada

21 Canmotor Ave Toronto, ON M8Z 4E6

Canada

Phone: 905.827.6400 Toll Free: 855.668.8722 Fax: 905.827.6402

canada.inquires@bio-techne.com

Bio-Techne Ltd

19 Barton Lane Abingdon Science Park Abingdon, OX14 3NB, United Kingdom Phone: (44) (0) 1235 529449

Free Phone: 0800 37 34 15 Fax: (44) (0) 1235 533420 info.EMEA@bio-techne.com

General Contact Information

www.novusbio.com

Technical Support: nb-technical@bio-

techne.com

Orders: nb-customerservice@bio-techne.com

General: novus@novusbio.com

Products Related to NBP2-80071

HAF007 Goat anti-Mouse IgG Secondary Antibody [HRP]

NB720-B Rabbit anti-Mouse IgG (H+L) Secondary Antibody [Biotin]

NBP1-97005-0.5mg Mouse IgG1 Isotype Control (MG1)

NB100-56445PEP TRAILR3/TNFRSF10C Antibody Blocking Peptide

Limitations

This product is for research use only and is not approved for use in humans or in clinical diagnosis. Primary Antibodies are guaranteed for 1 year from date of receipt.

For more information on our 100% guarantee, please visit www.novusbio.com/guarantee

Earn gift cards/discounts by submitting a review: www.novusbio.com/reviews/submit/NBP2-80071

Earn gift cards/discounts by submitting a publication using this product: www.novusbio.com/publications

