Product Datasheet

MSP/MST1 Antibody (OTI1A10) - Azide and BSA Free NBP2-72792

Unit Size: 100 ug

Store at -20C. Avoid freeze-thaw cycles.

www.novusbio.com



technical@novusbio.com

Protocols, Publications, Related Products, Reviews, Research Tools and Images at: www.novusbio.com/NBP2-72792

Updated 10/9/2020 v.20.1

Earn rewards for product reviews and publications.

Submit a publication at www.novusbio.com/publications Submit a review at www.novusbio.com/reviews/destination/NBP2-72792



NBP2-72792

MSP/MST1 Antibody (OTI1A10) - Azide and BSA Free

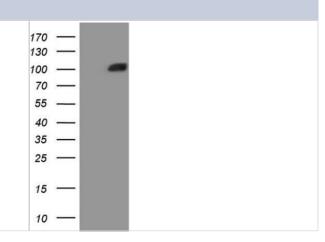
MOF/MOTT Antibody (OTTATO) - Azide and BOATTee	
Product Information	
Unit Size	100 ug
Concentration	LYOPH mg/ml
Storage	Store at -20C. Avoid freeze-thaw cycles.
Clonality	Monoclonal
Clone	OTI1A10
Preservative	No Preservative
Reconstitution Instructions	Reconstitute with PBS (pH 7.3). To use this carrier-free antibody for conjugation experiments, another round of desalting is highly recommended.
Isotype	IgG1
Purity	Immunogen affinity purified
Buffer	Lyophilized from PBS (pH 7.3) with 8% Trehalose
Product Description	
Host	Mouse
Gene ID	4485
Gene Symbol	MST1
Species	Human
Immunogen	Human recombinant protein fragment corresponding to amino acids 194-462 of human MST1(NP_066278) produced in E.coli.
Product Application Details	
Applications	Western Blot, Immunohistochemistry

Western Blot 1:2000, Immunohistochemistry 1:150

Images

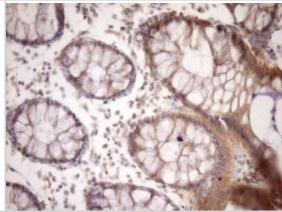
Recommended Dilutions

Western Blot: MSP/MST1 Antibody (OTI1A10) - Azide and BSA Free [NBP2-72792] - Analysis of HEK293T cells were transfected with the pCMV6-ENTRY control (Left lane) or pCMV6-ENTRY MST1.

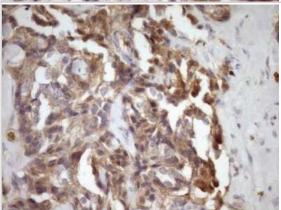




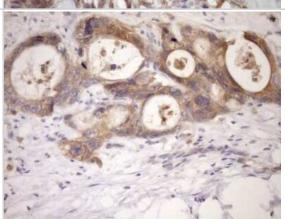
Immunohistochemistry: MSP/MST1 Antibody (OTI1A10) - Azide and BSA Free [NBP2-72792] - Analysis of Human colon tissue. (Heat-induced epitope retrieval by Tris-EDTA, pH8.0)



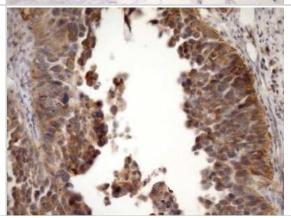
Immunohistochemistry: MSP/MST1 Antibody (OTI1A10) - Azide and BSA Free [NBP2-72792] - Analysis of Adenocarcinoma of Human breast tissue . (Heat-induced epitope retrieval by Tris-EDTA, pH8.0)



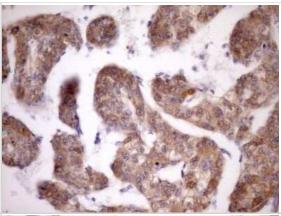
Immunohistochemistry: MSP/MST1 Antibody (OTI1A10) - Azide and BSA Free [NBP2-72792] - Analysis of Adenocarcinoma of Human colon tissue. (Heat-induced epitope retrieval by Tris-EDTA, pH8.0)



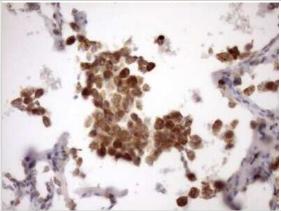
Immunohistochemistry: MSP/MST1 Antibody (OTI1A10) - Azide and BSA Free [NBP2-72792] - Analysis of Carcinoma of Human kidney tissue. (Heat-induced epitope retrieval by Tris-EDTA, pH8.0)



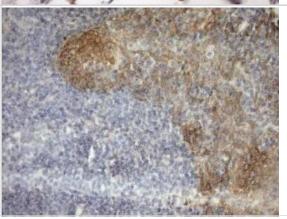
Immunohistochemistry: MSP/MST1 Antibody (OTI1A10) - Azide and BSA Free [NBP2-72792] - Analysis of Carcinoma of Human liver tissue. (Heat-induced epitope retrieval by Tris-EDTA, pH8.0)



Immunohistochemistry: MSP/MST1 Antibody (OTI1A10) - Azide and BSA Free [NBP2-72792] - Analysis of Carcinoma of Human lung tissue. (Heat-induced epitope retrieval by Tris-EDTA, pH8.0)



Immunohistochemistry: MSP/MST1 Antibody (OTI1A10) - Azide and BSA Free [NBP2-72792] - Analysis of Human tonsil tissue. (Heat-induced epitope retrieval by Tris-EDTA, pH8.0)





Novus Biologicals USA

10730 E. Briarwood Avenue Centennial, CO 80112

USA

Phone: 303.730.1950 Toll Free: 1.888.506.6887

Fax: 303.730.1966

nb-customerservice@bio-techne.com

Bio-Techne Canada

21 Canmotor Ave Toronto, ON M8Z 4E6

Canada

Phone: 905.827.6400 Toll Free: 855.668.8722 Fax: 905.827.6402

canada.inquires@bio-techne.com

Bio-Techne Ltd

19 Barton Lane Abingdon Science Park Abingdon, OX14 3NB, United Kingdom Phone: (44) (0) 1235 529449

Free Phone: 0800 37 34 15 Fax: (44) (0) 1235 533420 info.EMEA@bio-techne.com

General Contact Information

www.novusbio.com

Technical Support: nb-technical@bio-

techne.com

Orders: nb-customerservice@bio-techne.com

General: novus@novusbio.com

Products Related to NBP2-72792

HAF007 Goat anti-Mouse IgG Secondary Antibody [HRP]

NB720-B Rabbit anti-Mouse IgG (H+L) Secondary Antibody [Biotin]

NBP1-97005-0.5mg Mouse IgG1 Isotype Control (MG1)

NBP1-85330PEP MSP/MST1 Recombinant Protein Antigen

Limitations

This product is for research use only and is not approved for use in humans or in clinical diagnosis. Primary Antibodies are guaranteed for 1 year from date of receipt.

For more information on our 100% guarantee, please visit www.novusbio.com/guarantee

Earn gift cards/discounts by submitting a review: www.novusbio.com/reviews/submit/NBP2-72792

Earn gift cards/discounts by submitting a publication using this product: www.novusbio.com/publications

