## **Product Datasheet**

# MATH2/NEUROD6 Antibody NBP2-62687

Unit Size: 100 ul

Store at 4C short term. Aliquot and store at -20C long term. Avoid freeze-thaw cycles.

www.novusbio.com



technical@novusbio.com

Protocols, Publications, Related Products, Reviews, Research Tools and Images at: www.novusbio.com/NBP2-62687

Updated 9/13/2023 v.20.1

Earn rewards for product reviews and publications.

Submit a publication at www.novusbio.com/publications Submit a review at www.novusbio.com/reviews/destination/NBP2-62687



### NBP2-62687

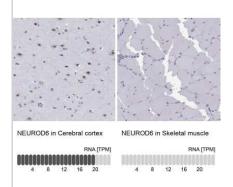
MATH2/NEUROD6 Antibody

MATH2/NEUROD6 Antibody	
Product Information	
Unit Size	100 ul
Concentration	Concentrations vary lot to lot. See vial label for concentration. If unlisted please contact technical services.
Storage	Store at 4C short term. Aliquot and store at -20C long term. Avoid freeze-thaw cycles.
Clonality	Polyclonal
Preservative	0.02% Sodium Azide
Isotype	IgG
Purity	Protein A purified
Buffer	PBS (pH 7.2) and 40% Glycerol
Product Description	
Host	Rabbit
Gene ID	63974
Gene Symbol	NEUROD6
Species	Human
Immunogen	This antibody was developed against a recombinant protein corresponding to amino acids: AGCLQLNARSFLMGQGGEAAHHTRSPYSTFYPPYHSPELTTPPGHGTLDNSK S
Product Application Details	
Applications	Immunohistochemistry, Immunohistochemistry-Paraffin
Recommended Dilutions	Immunohistochemistry 1:5000 - 1:10000, Immunohistochemistry-Paraffin 1:5000 - 1:10000
Application Notes	For IHC-Paraffin, HIER pH 6 retrieval is recommended.

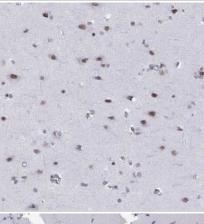


## **Images**

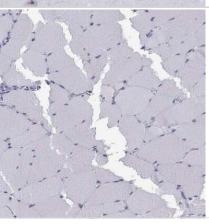
Immunohistochemistry-Paraffin: MATH2/NEUROD6 Antibody [NBP2-62687] - Analysis in human cerebral cortex and skeletal muscle tissues using Anti-NEUROD6 antibody. Corresponding NEUROD6 RNA-seq data are presented for the same tissues.



Immunohistochemistry-Paraffin: MATH2/NEUROD6 Antibody [NBP2-62687] - Staining of human cerebral cortex shows high expression.



Immunohistochemistry-Paraffin: MATH2/NEUROD6 Antibody [NBP2-62687] - Staining of human skeletal muscle shows low expression as expected.





### **Novus Biologicals USA**

10730 E. Briarwood Avenue Centennial, CO 80112 USA

Phone: 303.730.1950 Toll Free: 1.888.506.6887

Fax: 303.730.1966

nb-customerservice@bio-techne.com

### **Bio-Techne Canada**

21 Canmotor Ave Toronto, ON M8Z 4E6 Canada

Phone: 905.827.6400 Toll Free: 855.668.8722 Fax: 905.827.6402

canada.inquires@bio-techne.com

#### **Bio-Techne Ltd**

19 Barton Lane Abingdon Science Park Abingdon, OX14 3NB, United Kingdom Phone: (44) (0) 1235 529449

Free Phone: 0800 37 34 15 Fax: (44) (0) 1235 533420 info.EMEA@bio-techne.com

#### **General Contact Information**

www.novusbio.com Technical Support: nb-technical@biotechne.com

Orders: nb-customerservice@bio-techne.com

General: novus@novusbio.com

#### Limitations

This product is for research use only and is not approved for use in humans or in clinical diagnosis. Primary Antibodies are guaranteed for 1 year from date of receipt.

For more information on our 100% guarantee, please visit www.novusbio.com/guarantee

Earn gift cards/discounts by submitting a review: www.novusbio.com/reviews/submit/NBP2-62687

Earn gift cards/discounts by submitting a publication using this product: www.novusbio.com/publications

