Product Datasheet

PTGER2 Antibody NLS968

Unit Size: 0.05 ml

Store at 4C short term. Aliquot and store at -20C long term. Avoid freeze-thaw cycles.

www.novusbio.com



technical@novusbio.com

Protocols, Publications, Related Products, Reviews, Research Tools and Images at: www.novusbio.com/NLS968

Updated 4/18/2021 v.20.1

Earn rewards for product reviews and publications.

Submit a publication at www.novusbio.com/publications Submit a review at www.novusbio.com/reviews/destination/NLS968



NLS968

PTGER2 Antibody

Product Information	
0.05 ml	
1.0 mg/ml	
Store at 4C short term. Aliquot and store at -20C long term. Avoid freeze-thaw cycles.	
Polyclonal	
0.1% Sodium Azide	
IgG	
Immunogen affinity purified	
PBS	
Rabbit	
5732	
PTGER2	
Human, Monkey	
Predicted cross-reactivity based on sequence identity: Marmost (89%), Hamster (89%).	
Human EP2. BLAST analysis of the peptide immunogen showed no homology with other human proteins.	

Product Application Details

Applications Immunohistochemistry, Immunohistochemistry-Paraffin

Synthetic 18 amino acid peptide from N-terminal extracellular domain of human

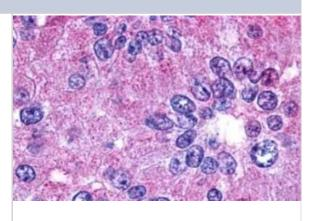
Recommended Dilutions Immunohistochemistry, Immunohistochemistry-Paraffin 1:10-1:500

Images

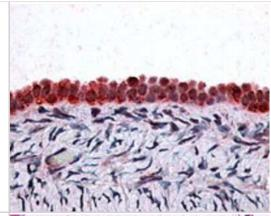
Immunogen

Immunohistochemistry-Paraffin: PTGER2 Antibody [NLS968] - Anti-PTGER2 / EP2 antibody IHC of human Lung, Adenocarcinoma. Immunohistochemistry of formalin-fixed, paraffin-embedded tissue after heat-induced antigen retrieval.

EP2.



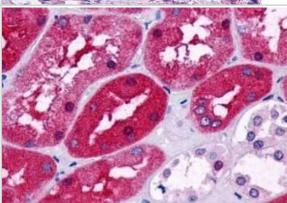
Immunohistochemistry-Paraffin: PTGER2 Antibody [NLS968] - Analysis of anti-EP2 antibody with ovary, epithelium at 2 ug/ ml.



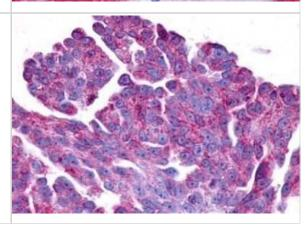
Immunohistochemistry-Paraffin: PTGER2 Antibody [NLS968] - Analysis of anti-EP2 antibody with human lung.



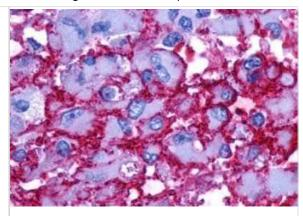
Immunohistochemistry-Paraffin: PTGER2 Antibody [NLS968] - Anti-PTGER2 / EP2 antibody IHC of human kidney. Immunohistochemistry of formalin-fixed, paraffin-embedded tissue after heat-induced antigen retrieval.



Immunohistochemistry-Paraffin: PTGER2 Antibody [NLS968] - Anti-PTGER2 / EP2 antibody IHC of human Ovary, Carcinoma. Immunohistochemistry of formalin-fixed, paraffin-embedded tissue after heat-induced antigen retrieval.



Immunohistochemistry-Paraffin: PTGER2 Antibody [NLS968] - Anti-PTGER2 / EP2 antibody IHC of human Brain, Glioblastoma. Immunohistochemistry of formalin-fixed, paraffin-embedded tissue after heat-induced antigen retrieval.





Novus Biologicals USA

10730 E. Briarwood Avenue Centennial, CO 80112 USA

Phone: 303.730.1950 Toll Free: 1.888.506.6887

Fax: 303.730.1966

nb-customerservice@bio-techne.com

Bio-Techne Canada

21 Canmotor Ave Toronto, ON M8Z 4E6 Canada

Phone: 905.827.6400 Toll Free: 855.668.8722 Fax: 905.827.6402

canada.inquires@bio-techne.com

Bio-Techne Ltd

19 Barton Lane Abingdon Science Park Abingdon, OX14 3NB, United Kingdom Phone: (44) (0) 1235 529449

Free Phone: 0800 37 34 15 Fax: (44) (0) 1235 533420 info.EMEA@bio-techne.com

General Contact Information

www.novusbio.com Technical Support: nb-technical@biotechne.com

Orders: nb-customerservice@bio-techne.com

General: novus@novusbio.com

Limitations

This product is for research use only and is not approved for use in humans or in clinical diagnosis. Primary Antibodies are guaranteed for 1 year from date of receipt.

For more information on our 100% guarantee, please visit www.novusbio.com/guarantee

Earn gift cards/discounts by submitting a review: www.novusbio.com/reviews/submit/NLS968

Earn gift cards/discounts by submitting a publication using this product: www.novusbio.com/publications

