# **Product Datasheet**

# EMR1 Antibody NLS1180

Unit Size: 0.05 ml

Store at 4C short term. Aliquot and store at -20C long term. Avoid freeze-thaw cycles.

www.novusbio.com



technical@novusbio.com

Protocols, Publications, Related Products, Reviews, Research Tools and Images at: www.novusbio.com/NLS1180

Updated 6/20/2021 v.20.1

Earn rewards for product reviews and publications.

Submit a publication at www.novusbio.com/publications
Submit a review at www.novusbio.com/reviews/destination/NLS1180



## **NLS1180**

EMR1 Antibody

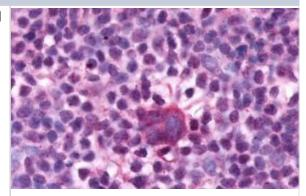
EIVIR I AHUDOUY	
Product Information	
Unit Size	0.05 ml
Concentration	1.0 mg/ml
Storage	Store at 4C short term. Aliquot and store at -20C long term. Avoid freeze-thaw cycles.
Clonality	Polyclonal
Preservative	0.1% Sodium Azide
Isotype	IgG
Purity	Immunogen affinity purified
Buffer	PBS
Product Description	
Host	Rabbit
Gene ID	2015
Gene Symbol	ADGRE1
Species	Human
Reactivity Notes	Predicted cross-reactivity based on sequence identity: Gorilla (93%), Gibbon (93%), Monkey (87%), Marmoset (80%), Mouse (80%), Rat (80%), Porcine (80%).
Specificity/Sensitivity	Human EMR1. BLAST analysis of the peptide immunogen showed no homology with other human proteins.
Immunogen	Synthetic 16 amino acid peptide from N-terminal extracellular domain of human EMR1.
Product Application Details	
Applications	Immunohistochemistry, Immunohistochemistry-Paraffin
Pacammandad Dilutions	Immunohietochomietry Immunohietochomietry Paraffin 10 - 20 ug/ml

Product Application Details	
Applications	Immunohistochemistry, Immunohistochemistry-Paraffin
Recommended Dilutions	Immunohistochemistry, Immunohistochemistry-Paraffin 10 - 20 ug/ml

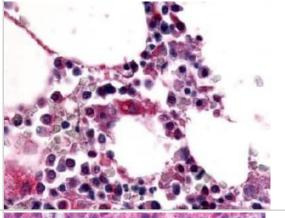


## **Images**

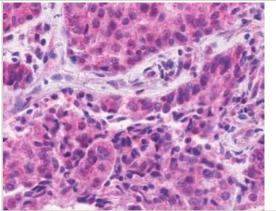
Immunohistochemistry-Paraffin: EMR1 Antibody [NLS1180] - Anti-EMR1 / F4/80 antibody IHC of human Lymph Node, Hodgkins Lymphoma. Immunohistochemistry of formalin-fixed, paraffin-embedded tissue after heat-induced antigen retrieval.



Immunohistochemistry-Paraffin: EMR1 Antibody [NLS1180] - Analysis of anti-EMR1 / F4/80 antibody with human bone marrow at 18 ug/ ml.



Immunohistochemistry-Paraffin: EMR1 Antibody [NLS1180] - Analysis of anti-EMR1 / F4/80 antibody with human lung, adenocarcinoma.





### **Novus Biologicals USA**

10730 E. Briarwood Avenue Centennial, CO 80112 USA

Phone: 303.730.1950 Toll Free: 1.888.506.6887

Fax: 303.730.1966

nb-customerservice@bio-techne.com

# **Bio-Techne Canada**

21 Canmotor Ave Toronto, ON M8Z 4E6 Canada

Phone: 905.827.6400 Toll Free: 855.668.8722 Fax: 905.827.6402

canada.inquires@bio-techne.com

#### **Bio-Techne Ltd**

19 Barton Lane Abingdon Science Park Abingdon, OX14 3NB, United Kingdom Phone: (44) (0) 1235 529449

Free Phone: 0800 37 34 15 Fax: (44) (0) 1235 533420 info.EMEA@bio-techne.com

### **General Contact Information**

www.novusbio.com Technical Support: nb-technical@biotechne.com

Orders: nb-customerservice@bio-techne.com

General: novus@novusbio.com

#### Limitations

This product is for research use only and is not approved for use in humans or in clinical diagnosis. Primary Antibodies are guaranteed for 1 year from date of receipt.

For more information on our 100% guarantee, please visit www.novusbio.com/guarantee

Earn gift cards/discounts by submitting a review: www.novusbio.com/reviews/submit/NLS1180

Earn gift cards/discounts by submitting a publication using this product: www.novusbio.com/publications

