Product Datasheet

UEV2 Antibody NBP2-20800

Unit Size: 0.1 ml

Aliquot and store at -20C or -80C. Avoid freeze-thaw cycles.

www.novusbio.com



technical@novusbio.com

Protocols, Publications, Related Products, Reviews, Research Tools and Images at: www.novusbio.com/NBP2-20800

Updated 2/1/2019 v.20.1

Earn rewards for product reviews and publications.

Submit a publication at www.novusbio.com/publications Submit a review at www.novusbio.com/reviews/destination/NBP2-20800



NBP2-20800

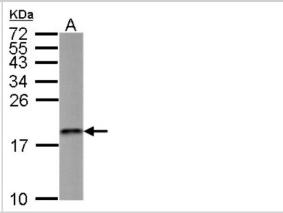
UEV2 Antibody

| OL VZ / Willbody | |
|-----------------------------|--|
| Product Information | |
| Unit Size | 0.1 ml |
| Concentration | Concentrations vary lot to lot. See vial label for concentration. If unlisted please contact technical services. |
| Storage | Aliquot and store at -20C or -80C. Avoid freeze-thaw cycles. |
| Clonality | Polyclonal |
| Preservative | 0.01% Thimerosal |
| Isotype | IgG |
| Purity | Immunogen affinity purified |
| Buffer | PBS (pH 7), 20% Glycerol, 1% BSA |
| Target Molecular Weight | 16 kDa |
| Product Description | |
| Host | Rabbit |
| Gene ID | 7336 |
| Gene Symbol | UBE2V2 |
| Species | Human, Mouse |
| Reactivity Notes | Expected cross reactivity based on sequence homology: Rhesus Monkey (100%). |
| Immunogen | Full length human UEV2 Recombinant protein. |
| Product Application Details | |
| Applications | Western Blot, Immunohistochemistry, Immunohistochemistry-Paraffin |
| Recommended Dilutions | Western Blot 1:500-1:3000, Immunohistochemistry 10 - 1:500, Immunohistochemistry-Paraffin 1:100-1:1000 |
| | |

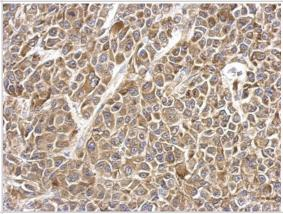


Images

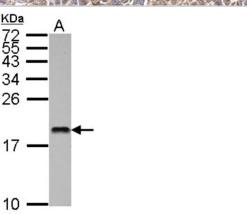
Western Blot: UEV2 Antibody [NBP2-20800] - Sample (30 ug of whole cell lysate) A: HL-60 15% SDS PAGE gel, diluted at 1:1000.



Immunohistochemistry-Paraffin: UEV2 Antibody [NBP2-20800] - Immunohistochemical analysis of paraffin-embedded HBL435 xenograft, using antibody at 1:500 dilution.



Western Blot: UEV2 Antibody [NBP2-20800] - Sample (30 ug of whole cell lysate) A: BCL-1 15% SDS PAGE gel, diluted at 1:1000.



Immunohistochemistry-Paraffin: UEV2 Antibody [NBP2-20800] - Immunohistochemical analysis of paraffin-embedded C2C12 xenograft, using antibody at 1:500 dilution.





Novus Biologicals USA

10730 E. Briarwood Avenue Centennial, CO 80112 USA

Phone: 303.730.1950 Toll Free: 1.888.506.6887

Fax: 303.730.1966 novus@novusbio.com

Novus Biologicals Europe

19 Barton Lane Abingdon Science Park Abingdon, OX14 3NB, United Kingdom Phone: (44) (0) 1235 529449

Free Phone: 0800 37 34 15 Fax: (44) (0) 1235 533420 info@bio-techne.com

Novus Biologicals Canada

461 North Service Road West, Unit B37 Oakville, ON L6M 2V5

Canada

Phone: 905.827.6400 Toll Free: 855.668.8722 Fax: 905.827.6402 canada@novusbio.com

General Contact Information

www.novusbio.com

Technical Support: technical@novusbio.com

Orders: orders@novusbio.com General: novus@novusbio.com

Limitations

This product is for research use only and is not approved for use in humans or in clinical diagnosis. Primary Antibodies are guaranteed for 1 year from date of receipt.

For more information on our 100% guarantee, please visit www.novusbio.com/guarantee

Earn gift cards/discounts by submitting a review: www.novusbio.com/reviews/submit/NBP2-20800

Earn gift cards/discounts by submitting a publication using this product: www.novusbio.com/publications

