# **Product Datasheet**

# BTF Antibody - BSA Free NBP1-89923

Unit Size: 0.1 ml

Store at 4C short term. Aliquot and store at -20C long term. Avoid freeze-thaw cycles.

www.novusbio.com



technical@novusbio.com

Protocols, Publications, Related Products, Reviews, Research Tools and Images at: www.novusbio.com/NBP1-89923

Updated 2/21/2025 v.20.1

Earn rewards for product reviews and publications.

Submit a publication at www.novusbio.com/publications Submit a review at www.novusbio.com/reviews/destination/NBP1-89923



## NBP1-89923

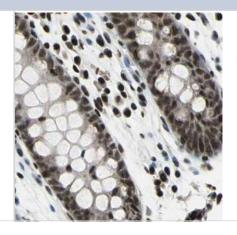
BTF Antibody - BSA Free

<b>Product Information</b>	
Unit Size	0.1 ml
Concentration	Concentrations vary lot to lot. See vial label for concentration. If unlisted please contact technical services.
Storage	Store at 4C short term. Aliquot and store at -20C long term. Avoid freeze-thaw cycles.
Clonality	Polyclonal
Preservative	0.02% Sodium Azide
Isotype	IgG
Purity	Immunogen affinity purified
Buffer	PBS (pH 7.2) and 40% Glycerol
<b>Product Description</b>	
Host	Rabbit
Gene ID	9774
Gene Symbol	BCLAF1
Species	Human
Immunogen	This antibody was developed against Recombinant Protein corresponding to amino acids:  LLDRGNTRDKEASKEKGSEKGRAEGEWEDQEALDYFSDKESGKQKFNDSEG  DDTEETEDYRQFRKSVLADQGKSFATASHRNTEEEGLKYKSKVSLKGNRESD  GFREEKNYKLKETGYVVERPSTTKDKHKEED

Product Application Details		
Applications	Immunohistochemistry, Immunohistochemistry-Paraffin	
Recommended Dilutions	Immunohistochemistry 1:20 - 1:50, Immunohistochemistry-Paraffin 1:20 - 1:50	
Application Notes	For IHC-Paraffin, HIER pH 6 retrieval is recommended.	

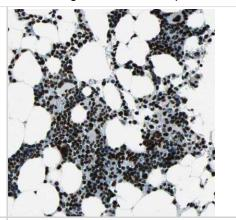
# **Images**

Immunohistochemistry-Paraffin: BTF Antibody [NBP1-89923] - Staining of human colon.

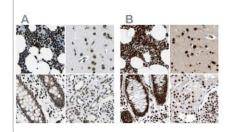




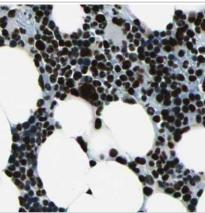
Immunohistochemistry-Paraffin: BTF Antibody [NBP1-89923] - Staining of human bone marrow shows strong nuclear positivity in hematopoietic cells.



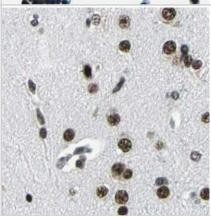
Immunohistochemistry-Paraffin: BTF Antibody [NBP1-89923] - Staining of human bone marrow, cerebral cortex, colon and kidney using Anti-BCLAF1 antibody NBP1-89923 (A) shows similar protein distribution across tissues to independent antibody NBP1-89924 (B).



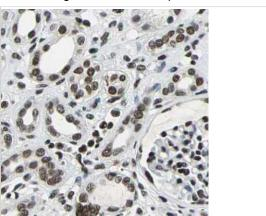
Immunohistochemistry-Paraffin: BTF Antibody [NBP1-89923] - Staining of human bone marrow.



Immunohistochemistry-Paraffin: BTF Antibody [NBP1-89923] - Staining of human cerebral cortex.



Immunohistochemistry-Paraffin: BTF Antibody [NBP1-89923] - Staining of human kidney.





### Novus Biologicals USA

10730 E. Briarwood Avenue Centennial, CO 80112

USA

Phone: 303.730.1950 Toll Free: 1.888.506.6887

Fax: 303.730.1966

nb-customerservice@bio-techne.com

#### **Bio-Techne Canada**

21 Canmotor Ave Toronto, ON M8Z 4E6

Canada

Phone: 905.827.6400 Toll Free: 855.668.8722 Fax: 905.827.6402

canada.inquires@bio-techne.com

#### **Bio-Techne Ltd**

19 Barton Lane Abingdon Science Park Abingdon, OX14 3NB, United Kingdom Phone: (44) (0) 1235 529449

Free Phone: 0800 37 34 15 Fax: (44) (0) 1235 533420 info.EMEA@bio-techne.com

#### **General Contact Information**

www.novusbio.com

Technical Support: nb-technical@bio-

techne.com

Orders: nb-customerservice@bio-techne.com

General: novus@novusbio.com

### **Products Related to NBP1-89923**

NBP1-89923PEP BTF Recombinant Protein Antigen

HAF008 Goat anti-Rabbit IgG Secondary Antibody [HRP]

NB7160 Goat anti-Rabbit IgG (H+L) Secondary Antibody [HRP]

NBP2-24891 Rabbit IgG Isotype Control

#### Limitations

This product is for research use only and is not approved for use in humans or in clinical diagnosis. Primary Antibodies are guaranteed for 1 year from date of receipt.

For more information on our 100% guarantee, please visit www.novusbio.com/guarantee

Earn gift cards/discounts by submitting a review: www.novusbio.com/reviews/submit/NBP1-89923

Earn gift cards/discounts by submitting a publication using this product: www.novusbio.com/publications

