# **Product Datasheet**

# Rab2 Antibody NBP1-31480

Unit Size: 0.1 ml

Aliquot and store at -20C or -80C. Avoid freeze-thaw cycles.

www.novusbio.com



technical@novusbio.com

Protocols, Publications, Related Products, Reviews, Research Tools and Images at: www.novusbio.com/NBP1-31480

Updated 2/10/2025 v.20.1

Earn rewards for product reviews and publications.

Submit a publication at www.novusbio.com/publications
Submit a review at www.novusbio.com/reviews/destination/NBP1-31480



# NBP1-31480

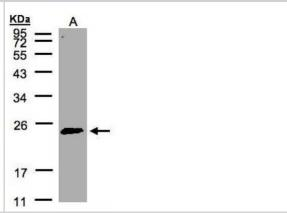
Rab2 Antibody

| Nab2 Antibody               |   |
|-----------------------------|---|
| Product Information         |   |
| Unit Size                   | 0.1 ml  |
| Concentration               | Concentrations vary lot to lot. See vial label for concentration. If unlisted please contact technical services.                                    |
| Storage                     | Aliquot and store at -20C or -80C. Avoid freeze-thaw cycles.  |
| Clonality                   | Polyclonal  |
| Preservative                | 0.01% Thimerosal  |
| Isotype                     | IgG   |
| Purity                      | Antigen Affinity-purified   |
| Buffer                      | 0.1M Tris-Glycine (pH7), 10% Glycerol   |
| Target Molecular Weight     | 24 kDa  |
| Product Description         |   |
| Host                        | Rabbit  |
| Gene ID                     | 5862  |
| Gene Symbol                 | RAB2A   |
| Species                     | Human   |
| Immunogen                   | Carrier-protein conjugated synthetic peptide encompassing a sequence within the C-terminus region of human Rab2. The exact sequence is proprietary. |
| Product Application Details |   |
| Applications                | Western Blot, Immunohistochemistry, Immunohistochemistry-Paraffin   |
| Recommended Dilutions       | Western Blot 1:500-1:3000, Immunohistochemistry 1:100-1:1000, Immunohistochemistry-Paraffin 1:100-1:1000  |
|                             |   |

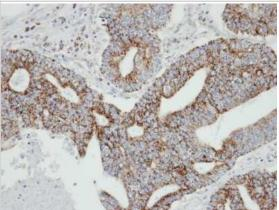


## **Images**

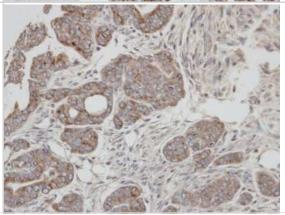
Western Blot: Rab2 Antibody [NBP1-31480] - Analysis of NBP1-31480 on HeLa S3, with 12% SDS PAGE, diluted at 1:500.



Immunohistochemistry-Paraffin: Rab2 Antibody [NBP1-31480] - Human endo mitral OCVA , using RAB2A antibody at 1:100 dilution. Antigen Retrieval: Trilogy™ (EDTA based, pH 8.0) buffer, 15min.



Immunohistochemistry-Paraffin: Rab2 Antibody [NBP1-31480] - N87 xenograft, using RAB2A antibody at 1:100 dilution. Antigen Retrieval: Trilogy™ (EDTA based, pH 8.0) buffer, 15min.





# Novus Biologicals USA

10730 E. Briarwood Avenue Centennial, CO 80112 USA

Phone: 303.730.1950 Toll Free: 1.888.506.6887

Fax: 303.730.1966

nb-customerservice@bio-techne.com

### **Bio-Techne Ltd**

19 Barton Lane Abingdon Science Park Abingdon, OX14 3NB, United Kingdom Phone: (44) (0) 1235 529449

Free Phone: 0800 37 34 15 Fax: (44) (0) 1235 533420 info.EMEA@bio-techne.com

#### **Bio-Techne Canada**

21 Canmotor Ave Toronto, ON M8Z 4E6 Canada

Phone: 905.827.6400 Toll Free: 855.668.8722 Fax: 905.827.6402

canada.inquires@bio-techne.com

### **General Contact Information**

www.novusbio.com Technical Support: nb-technical@biotechne.com

Orders: nb-customerservice@bio-techne.com

General: novus@novusbio.com

#### Limitations

This product is for research use only and is not approved for use in humans or in clinical diagnosis. Primary Antibodies are guaranteed for 1 year from date of receipt.

For more information on our 100% guarantee, please visit www.novusbio.com/guarantee

Earn gift cards/discounts by submitting a review: www.novusbio.com/reviews/submit/NBP1-31480

Earn gift cards/discounts by submitting a publication using this product: www.novusbio.com/publications

