Product Datasheet

Netrin G2 Antibody (4F11) - Azide and BSA Free H00084628-M01

Unit Size: 0.1 mg

Aliquot and store at -20C or -80C. Avoid freeze-thaw cycles.

www.novusbio.com



technical@novusbio.com

Protocols, Publications, Related Products, Reviews, Research Tools and Images at: www.novusbio.com/H00084628-M01

Updated 2/21/2025 v.20.1

Earn rewards for product reviews and publications.

Submit a publication at www.novusbio.com/publications
Submit a review at www.novusbio.com/reviews/destination/H00084628-M01



H00084628-M01

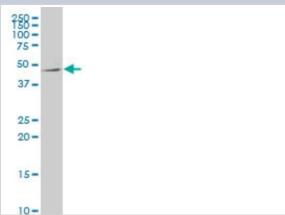
e and BSA Free	
0.1 mg	
Concentrations vary lot to lot. See vial label for concentration. If unlisted please contact technical services.	
Aliquot and store at -20C or -80C. Avoid freeze-thaw cycles.	
Monoclonal	
4F11	
No Preservative	
IgG2b Kappa	
IgG purified	
In 1x PBS, pH 7.4	
Product Description	
Mouse	
84628	
NTNG2	
Human	
Other species not tested.	
NTNG2 (4F11)	
NTNG2 (NP_115925, 21 a.a. ~ 119 a.a) partial recombinant protein with GST tag. MW of the GST tag alone is 26 KDa. ICKSWVTTDEGPTWEFYACQPKVMRLKDYVKVKVEPSGITCGDPPERFCSHE NPYLCSNECDASNPDLAHPPRLMFDKEEEGLATYWQSITWSRYPSPL	
This product is produced by and distributed for Abnova, a company based in Taiwan.	
Product Application Details	
Western Blot, ELISA, Immunohistochemistry, Immunohistochemistry-Paraffin	
Western Blot 1:500, ELISA, Immunohistochemistry, Immunohistochemistry- Paraffin	

ApplicationsWestern Blot, ELISA, Immunohistochemistry, Immunohistochemistry-ParaffinRecommended DilutionsWestern Blot 1:500, ELISA, Immunohistochemistry, Immunohistochemistry-Paraffin	i roduct Application Details	
	Applications	Western Blot, ELISA, Immunohistochemistry, Immunohistochemistry-Paraffin
Application Notes Antibody reactive against cell lysate and recombinant protein for Western Blot has also been used for ELISA and immunohistochemistry (paraffin).		Antibody reactive against cell lysate and recombinant protein for Western Blot. It has also been used for ELISA and immunohistochemistry (paraffin).

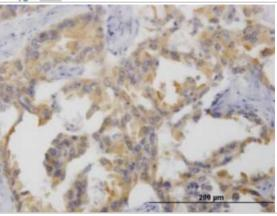


Images

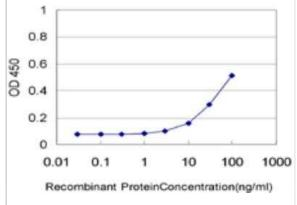
Western Blot: Netrin G2 Antibody (4F11) [H00084628-M01] - NTNG2 monoclonal antibody (M01), clone 4F11 Analysis of NTNG2 expression in HeLa.



Immunohistochemistry-Paraffin: Netrin G2 Antibody (4F11) [H00084628-M01] - Analysis of monoclonal antibody to NTNG2 on formalin-fixed paraffin-embedded human lung cancer. Antibody concentration 1.5 ug/ml.



ELISA: Netrin G2 Antibody (4F11) [H00084628-M01] - Detection limit for recombinant GST tagged NTNG2 is approximately 3ng/ml as a capture antibody.





Novus Biologicals USA

10730 E. Briarwood Avenue Centennial, CO 80112

USA

Phone: 303.730.1950 Toll Free: 1.888.506.6887

Fax: 303.730.1966

nb-customerservice@bio-techne.com

Bio-Techne Canada

21 Canmotor Ave Toronto, ON M8Z 4E6

Canada

Phone: 905.827.6400 Toll Free: 855.668.8722 Fax: 905.827.6402

canada.inquires@bio-techne.com

Bio-Techne Ltd

19 Barton Lane Abingdon Science Park Abingdon, OX14 3NB, United Kingdom Phone: (44) (0) 1235 529449

Free Phone: 0800 37 34 15 Fax: (44) (0) 1235 533420 info.EMEA@bio-techne.com

General Contact Information

www.novusbio.com

Technical Support: nb-technical@bio-

techne.com

Orders: nb-customerservice@bio-techne.com

General: novus@novusbio.com

Products Related to H00084628-M01

HAF007 Goat anti-Mouse IgG Secondary Antibody [HRP]

NB720-B Rabbit anti-Mouse IgG (H+L) Secondary Antibody [Biotin]
NBP1-43317-0.5mg Mouse IgG2b Kappa Light Chain Isotype Control (MG2b)

NBP2-68828PEP Netrin G2 Recombinant Protein Antigen

Limitations

This product is for research use only and is not approved for use in humans or in clinical diagnosis. Primary Antibodies are guaranteed for 1 year from date of receipt.

For more information on our 100% guarantee, please visit www.novusbio.com/guarantee

Earn gift cards/discounts by submitting a review: www.novusbio.com/reviews/submit/H00084628-M01

Earn gift cards/discounts by submitting a publication using this product: www.novusbio.com/publications

