Product Datasheet

PNPLA6 Antibody (3D10) - Azide and BSA Free H00010908-M08

Unit Size: 0.1 mg

Aliquot and store at -20C or -80C. Avoid freeze-thaw cycles.

www.novusbio.com



technical@novusbio.com

Protocols, Publications, Related Products, Reviews, Research Tools and Images at: www.novusbio.com/H00010908-M08

Updated 2/21/2025 v.20.1

Earn rewards for product reviews and publications.

Submit a publication at www.novusbio.com/publications
Submit a review at www.novusbio.com/reviews/destination/H00010908-M08



H00010908-M08

Application Notes

PNPLA6 Antibody (3D10) - Azide and BSA Free

PNPLA6 Antibody (3D10) - Azide and BSA Free	
Product Information	
Unit Size	0.1 mg
Concentration	Concentrations vary lot to lot. See vial label for concentration. If unlisted please contact technical services.
Storage	Aliquot and store at -20C or -80C. Avoid freeze-thaw cycles.
Clonality	Monoclonal
Clone	3D10
Preservative	No Preservative
Isotype	IgG2a Kappa
Purity	IgG purified
Buffer	In 1x PBS, pH 7.4
Product Description	
Host	Mouse
Gene ID	10908
Gene Symbol	PNPLA6
Species	Human
Specificity/Sensitivity	NTE - neuropathy target esterase (3D10)
Immunogen	NTE (NP_006693.2, 1229 a.a. ~ 1327 a.a) partial recombinant protein with GST tag. MW of the GST tag alone is 26 KDa. ESRRADVLAFPSSGFTDLAEIVSRIEPPTSYVSDGCADGEESDCLTEYEEDAGP DCSRDEGGSPEGASPSTASEMEEEKSILRQRRCLPQEPPGSATDA
Notes	This product is produced by and distributed for Abnova, a company based in Taiwan.
Product Application Details	
Applications	Western Blot, ELISA, Immunohistochemistry, Immunohistochemistry-Paraffin, Sandwich ELISA
Recommended Dilutions	Western Blot 1:500, ELISA, Immunohistochemistry, Immunohistochemistry- Paraffin, Sandwich ELISA




Antibody Reactive Against Recombinant Protein with GST tag on ELISA and

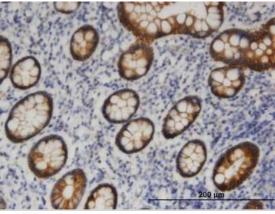
Western Blot. GST tag alone is used as a negative control.

Images

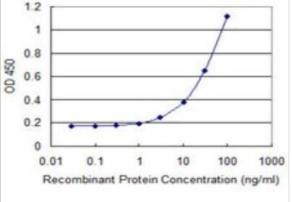
Western Blot: PNPLA6 Antibody (3D10) [H00010908-M08] - Analysis of PNPLA6 expression in transfected 293T cell line by NTE monoclonal antibody (M08), clone 3D10. Lane 1: PNPLA6 transfected lysate (Predicted MW: 146.2 KDa). Lane 2: Non-transfected lysate.



Immunohistochemistry-Paraffin: PNPLA6 Antibody (3D10) [H00010908-M08] - Analysis of monoclonal antibody to PNPLA6 on formalin-fixed paraffin-embedded human small Intestine. Antibody concentration 3 ug/ml



Sandwich ELISA: PNPLA6 Antibody (3D10) [H00010908-M08] - Detection limit for recombinant GST tagged PNPLA6 is 1 ng/ml as a capture antibody.





Novus Biologicals USA

10730 E. Briarwood Avenue Centennial, CO 80112

USA

Phone: 303.730.1950 Toll Free: 1.888.506.6887

Fax: 303.730.1966

nb-customerservice@bio-techne.com

Bio-Techne Canada

21 Canmotor Ave Toronto, ON M8Z 4E6

Canada

Phone: 905.827.6400 Toll Free: 855.668.8722 Fax: 905.827.6402

canada.inquires@bio-techne.com

Bio-Techne Ltd

19 Barton Lane Abingdon Science Park Abingdon, OX14 3NB, United Kingdom Phone: (44) (0) 1235 529449

Free Phone: 0800 37 34 15 Fax: (44) (0) 1235 533420 info.EMEA@bio-techne.com

General Contact Information

www.novusbio.com

Technical Support: nb-technical@bio-

techne.com

Orders: nb-customerservice@bio-techne.com

General: novus@novusbio.com

Products Related to H00010908-M08

HAF007 Goat anti-Mouse IgG Secondary Antibody [HRP]

NB720-B Rabbit anti-Mouse IgG (H+L) Secondary Antibody [Biotin]

NBP1-96981-0.5mg Mouse IgG2a Kappa Isotype Control (M2AK)

Recombinant Human PNPLA6 GST (N-Term) Protein H00010908-Q01-10ug

Limitations

This product is for research use only and is not approved for use in humans or in clinical diagnosis. Primary Antibodies are guaranteed for 1 year from date of receipt.

For more information on our 100% guarantee, please visit www.novusbio.com/guarantee

Earn gift cards/discounts by submitting a review: www.novusbio.com/reviews/submit/H00010908-M08

Earn gift cards/discounts by submitting a publication using this product: www.novusbio.com/publications

