Product Datasheet

MSK1/RPS6KA5 Antibody (2B11) - Azide and BSA Free H00009252-M01

Unit Size: 0.1 mg

Aliquot and store at -20C or -80C. Avoid freeze-thaw cycles.

www.novusbio.com



technical@novusbio.com

Protocols, Publications, Related Products, Reviews, Research Tools and Images at: www.novusbio.com/H00009252-M01

Updated 2/21/2025 v.20.1

Earn rewards for product reviews and publications.

Submit a publication at www.novusbio.com/publications
Submit a review at www.novusbio.com/reviews/destination/H00009252-M01



H00009252-M01

MSK1/RPS6KA5 Antibody (2B11) - Azide and BSA Free

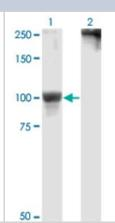
MSK1/RPS6KAS Antibody (2B11) - Azide and BSA Free	
Product Information	
Unit Size	0.1 mg
Concentration	Concentrations vary lot to lot. See vial label for concentration. If unlisted please contact technical services.
Storage	Aliquot and store at -20C or -80C. Avoid freeze-thaw cycles.
Clonality	Monoclonal
Clone	2B11
Preservative	No Preservative
Isotype	IgG2b Lambda
Purity	IgG purified
Buffer	In 1x PBS, pH 7.4
Product Description	
Host	Mouse
Gene ID	9252
Gene Symbol	RPS6KA5
Species	Human
Specificity/Sensitivity	RPS6KA5 - ribosomal protein S6 kinase, 90kDa, polypeptide 5 (2B11)
Immunogen	RPS6KA5 (AAH17187.1, 271 a.a. ~ 370 a.a) partial recombinant protein with GST tag. MW of the GST tag alone is 26 KDa. ILKSEPPYPQEMSALAKDLIQRLLMKDPKKRLGCGPRDADEIKEHLFFQKINWD DLAAKKVPAPFKPVIRDELDVSNFAEEFTEMDPTYSPAALPQSSEK
Notes	This product is produced by and distributed for Abnova, a company based in Taiwan.
Product Application Details	
Applications	Western Blot, ELISA, Immunocytochemistry/ Immunofluorescence, Proximity Ligation Assay
Recommended Dilutions	Western Blot 1:500, ELISA, Immunocytochemistry/ Immunofluorescence,

Product Application Details	
Applications	Western Blot, ELISA, Immunocytochemistry/ Immunofluorescence, Proximity Ligation Assay
Recommended Dilutions	Western Blot 1:500, ELISA, Immunocytochemistry/ Immunofluorescence, Proximity Ligation Assay
Application Notes	Antibody reactive against cell lysate and recombinant protein for western blot. It has also been used for ELISA.

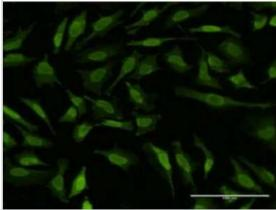


Images


Western Blot: MSK1/RPS6KA5 Antibody (2B11) [H00009252-M01] - Analysis of RPS6KA5 expression in transfected 293T cell line by RPS6KA5 monoclonal antibody (M01), clone 2B11.Lane 1: RPS6KA5 transfected lysate(89.9 KDa).Lane 2: Non-transfected lysate.



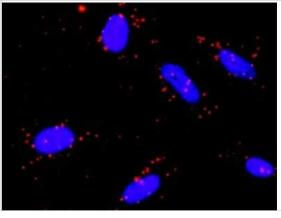
Immunocytochemistry/Immunofluorescence: MSK1/RPS6KA5 Antibody (2B11) [H00009252-M01] - Analysis of monoclonal antibody to RPS6KA5 on HeLa cell . Antibody concentration 10 ug/ml.



Western Blot: MSK1/RPS6KA5 Antibody (2B11) [H00009252-M01] - RPS6KA5 monoclonal antibody (M01), clone 2B11. Western Blot analysis of RPS6KA5 expression in HeLa (Cat # L013V1).



Proximity Ligation Assay: MSK1/RPS6KA5 Antibody (2B11) [H00009252 -M01] - Analysis of protein-protein interactions between NR4A1 and RPS6KA5. HeLa cells were stained with anti-NR4A1 rabbit purified polyclonal 1:1200 and anti-RPS6KA5 mouse monoclonal antibody 1:50. Each red dot represents the detection of protein-protein interaction complex, and nuclei were counterstained with DAPI (blue).





Novus Biologicals USA

10730 E. Briarwood Avenue Centennial, CO 80112

USA

Phone: 303.730.1950 Toll Free: 1.888.506.6887

Fax: 303.730.1966

nb-customerservice@bio-techne.com

Bio-Techne Canada

21 Canmotor Ave Toronto, ON M8Z 4E6

Canada

Phone: 905.827.6400 Toll Free: 855.668.8722 Fax: 905.827.6402

canada.inquires@bio-techne.com

Bio-Techne Ltd

19 Barton Lane Abingdon Science Park Abingdon, OX14 3NB, United Kingdom Phone: (44) (0) 1235 529449

Free Phone: 0800 37 34 15 Fax: (44) (0) 1235 533420 info.EMEA@bio-techne.com

General Contact Information

www.novusbio.com

Technical Support: nb-technical@bio-

techne.com

Orders: nb-customerservice@bio-techne.com

General: novus@novusbio.com

Products Related to H00009252-M01

HAF007 Goat anti-Mouse IgG Secondary Antibody [HRP]

NB720-B Rabbit anti-Mouse IgG (H+L) Secondary Antibody [Biotin]

H00009252-P01-10ug Recombinant Human MSK1/RPS6KA5 GST (N-Term) Protein

210-TA-005 TNF-alpha [Unconjugated]

Limitations

This product is for research use only and is not approved for use in humans or in clinical diagnosis. Primary Antibodies are guaranteed for 1 year from date of receipt.

For more information on our 100% guarantee, please visit www.novusbio.com/guarantee

Earn gift cards/discounts by submitting a review: www.novusbio.com/reviews/submit/H00009252-M01

Earn gift cards/discounts by submitting a publication using this product: www.novusbio.com/publications

