Product Datasheet

MTA1 Antibody (4D5) - Azide and BSA Free H00009112-M01

Unit Size: 0.1 mg

Aliquot and store at -20C or -80C. Avoid freeze-thaw cycles.

www.novusbio.com



technical@novusbio.com

Protocols, Publications, Related Products, Reviews, Research Tools and Images at: www.novusbio.com/H00009112-M01

Updated 2/21/2025 v.20.1

Earn rewards for product reviews and publications.

Submit a publication at www.novusbio.com/publications
Submit a review at www.novusbio.com/reviews/destination/H00009112-M01



H00009112-M01

MTA1 Antibody (4D5) - Azide and BSA Free

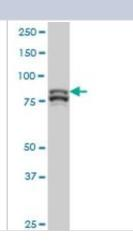
0.1 mg
Concentrations vary lot to lot. See vial label for concentration. If unlisted please contact technical services.
Aliquot and store at -20C or -80C. Avoid freeze-thaw cycles.
Monoclonal
4D5
No Preservative
IgG3 Kappa
IgG purified
In 1x PBS, pH 7.4

Product Description	
Host	Mouse
Gene ID	9112
Gene Symbol	MTA1
Species	Human, Mouse, Rat
Reactivity Notes	Human, Mouse, & Rat. Other species not tested.
Specificity/Sensitivity	MTA1 (4D5)
Immunogen	MTA1 (NP_004680, 601 a.a. ~ 700 a.a) partial recombinant protein with GST tag. MW of the GST tag alone is 26 KDa. MPSRGLANHGQTRHMGPSRNLLLNGKSYPTKVRLIRGGSLPPVKRRRMNWID APDDVFYMATEETRKIRKLLSSSETKRAARRPYKPIALRQSQALPPRP
Notes	This product is produced by and distributed for Abnova, a company based in Taiwan.

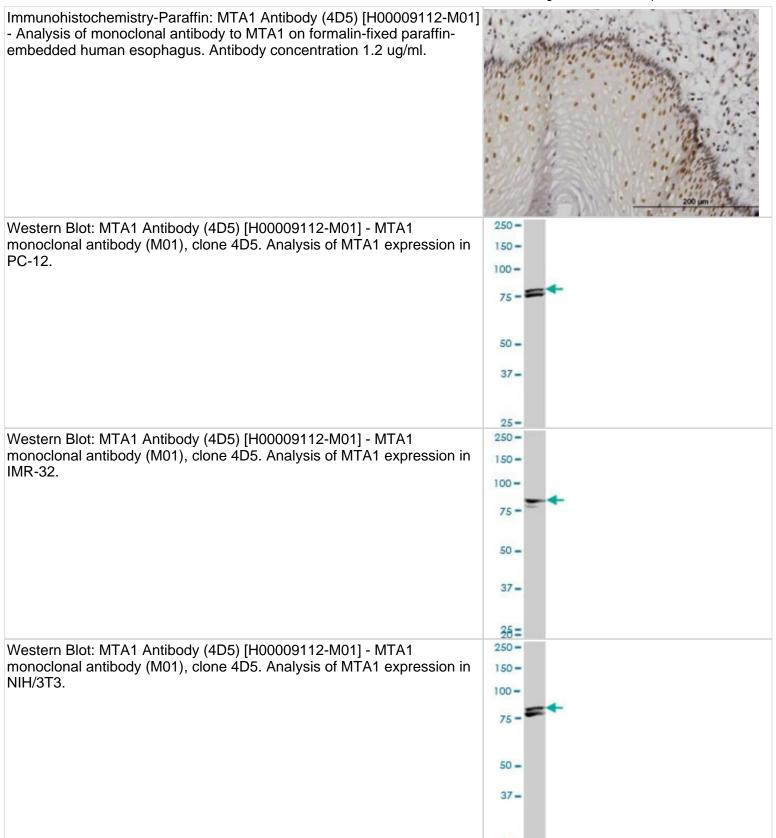
Product Application Details	S Commence of the commence of
Applications	Western Blot, ELISA, Immunohistochemistry, Immunohistochemistry-Paraffin, Sandwich ELISA
Recommended Dilutions	Western Blot 1:500, ELISA, Immunohistochemistry, Immunohistochemistry- Paraffin, Sandwich ELISA
Application Notes	Antibody reactive against cell lysate and recombinant protein for western blot. It has also been used for ELISA and immunohistochemistry (paraffin).

Images

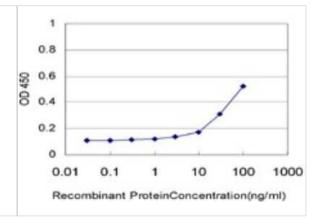
Western Blot: MTA1 Antibody (4D5) [H00009112-M01] - MTA1 monoclonal antibody (M01), clone 4D5 Analysis of MTA1 expression in Hela S3 NE.







Sandwich ELISA: MTA1 Antibody (4D5) [H00009112-M01] - Detection limit for recombinant GST tagged MTA1 is approximately 3ng/ml as a capture antibody.







Novus Biologicals USA

10730 E. Briarwood Avenue Centennial, CO 80112

USA

Phone: 303.730.1950 Toll Free: 1.888.506.6887

Fax: 303.730.1966

nb-customerservice@bio-techne.com

Bio-Techne Canada

21 Canmotor Ave Toronto, ON M8Z 4E6

Canada

Phone: 905.827.6400 Toll Free: 855.668.8722 Fax: 905.827.6402

canada.inquires@bio-techne.com

Bio-Techne Ltd

19 Barton Lane Abingdon Science Park Abingdon, OX14 3NB, United Kingdom Phone: (44) (0) 1235 529449

Free Phone: 0800 37 34 15 Fax: (44) (0) 1235 533420 info.EMEA@bio-techne.com

General Contact Information

www.novusbio.com
Technical Support: nb-technical@bio-

techne.com

Orders: nb-customerservice@bio-techne.com

General: novus@novusbio.com

Products Related to H00009112-M01

HAF007 Goat anti-Mouse IgG Secondary Antibody [HRP]

NB720-B Rabbit anti-Mouse IgG (H+L) Secondary Antibody [Biotin]
NBP1-96978 Mouse IgG3 Kappa Light Chain Isotype Control (MG3K)
H00009112-Q01-10ug Recombinant Human MTA1 GST (N-Term) Protein

Limitations

This product is for research use only and is not approved for use in humans or in clinical diagnosis. Primary Antibodies are guaranteed for 1 year from date of receipt.

For more information on our 100% guarantee, please visit www.novusbio.com/guarantee

Earn gift cards/discounts by submitting a review: www.novusbio.com/reviews/submit/H00009112-M01

Earn gift cards/discounts by submitting a publication using this product: www.novusbio.com/publications

