## **Product Datasheet**

## ZNF174 Antibody (2D7-E9) - Azide and BSA Free H00007727-M01

Unit Size: 0.1 mg

Aliquot and store at -20C or -80C. Avoid freeze-thaw cycles.

www.novusbio.com



technical@novusbio.com

Protocols, Publications, Related Products, Reviews, Research Tools and Images at: www.novusbio.com/H00007727-M01

Updated 2/21/2025 v.20.1

# Earn rewards for product reviews and publications.

Submit a publication at www.novusbio.com/publications Submit a review at www.novusbio.com/reviews/destination/H00007727-M01



#### H00007727-M01

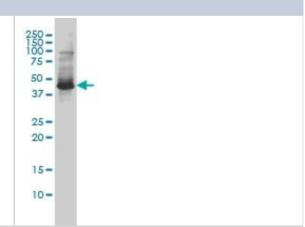
ZNF174 Antibody (2D7-E9) - Azide and BSA Free

<b>, , , ,</b>	
Product Information	
Unit Size	0.1 mg
Concentration	Concentrations vary lot to lot. See vial label for concentration. If unlisted please contact technical services.
Storage	Aliquot and store at -20C or -80C. Avoid freeze-thaw cycles.
Clonality	Monoclonal
Clone	2D7-E9
Preservative	No Preservative
Isotype	IgG2b Kappa
Purity	IgG purified
Buffer	In 1x PBS, pH 7.4
Product Description	
Description	Quality control test: Antibody Reactive Against Recombinant Protein.
Host	Mouse
Gene ID	7727
Gene Symbol	ZNF174
Species	Human
Specificity/Sensitivity	ZNF174 - zinc finger protein 174
Immunogen	ZNF174 (AAH00876, 1 a.a. ~ 234 a.a) full-length recombinant protein with GST tag. MW of the GST tag alone is 26 KDa. MAAKMEITLSSNTEASSKQERHIIAKLEEKRGPPLQKNCPDPELCRQSFRRFCY QEVSGPQEALSQLRQLCRQWLQPELHTKEQILELLVMEQFLTILPPEIQARVRH RCPMSSKEIVTLVEDFHRASKKPKQWVAVCMQGQKVLLEKTGSQLGEQELPD FQPQTPRRDLRESSPAEPSQAGAYDRLSPHHWEKSPLLQEPTPKLAGTELLIE KTDPNMATDELPCKLWLSFIA
Notes	This product is produced by and distributed for Abnova, a company based in Taiwan.
Product Application Details	
Applications	Western Blot, ELISA, Immunocytochemistry/ Immunofluorescence, Sandwich ELISA, Knockdown Validated
Recommended Dilutions	Western Blot, ELISA, Immunocytochemistry/ Immunofluorescence, Sandwich ELISA, Knockdown Validated
Application Notes	Antibody reactivity against cell lysate and recombinant protein for WB. It has also been used for IF, RNAi Validation and ELISA.

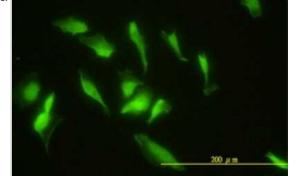


#### Images

Western Blot: ZNF174 Antibody (3E4) [H00007727-M01] - ZNF174 monoclonal antibody (M01), clone 2D7-E9 Analysis of ZNF174 expression in SW-13.

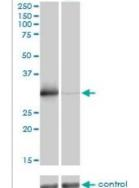


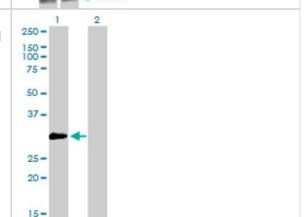
Immunocytochemistry/Immunofluorescence: ZNF174 Antibody (3E4) [H00007727-M01] - Analysis of monoclonal antibody to ZNF174 on HeLa cell. Antibody concentration 10 ug/ml.



Western Blot: ZNF174 Antibody (3E4) [H00007727-M01] - Analysis of ZNF174 over-expressed 293 cell line, cotransfected with ZNF174 Validated Chimera RNAi (Cat # H00007727-R01V) (Lane 2) or non-transfected control (Lane 1). Blot probed with ZNF174 monoclonal antibody (M01), clone 2D7-E9 (Cat # H00007727-M01). GAPDH (36.1 kDa) used as specificity and loading control.

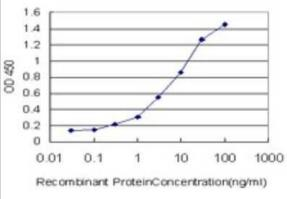
Western Blot: ZNF174 Antibody (3E4) [H00007727-M01] - Analysis of ZNF174 expression in transfected 293T cell line by ZNF174 monoclonal antibody (M01), clone 2D7-E9.Lane 1: ZNF174 transfected lysate(26 KDa).Lane 2: Non-transfected lysate.







Sandwich ELISA: ZNF174 Antibody (3E4) [H00007727-M01] - Detection limit for recombinant GST tagged ZNF174 is approximately 0.3ng/ml as a capture antibody.



www.novusbio.com





#### Novus Biologicals USA

10730 E. Briarwood Avenue Centennial, CO 80112 USA Phone: 303.730.1950 Toll Free: 1.888.506.6887 Fax: 303.730.1966 nb-customerservice@bio-techne.com

#### **Bio-Techne Canada**

21 Canmotor Ave Toronto, ON M8Z 4E6 Canada Phone: 905.827.6400 Toll Free: 855.668.8722 Fax: 905.827.6402 canada.inquires@bio-techne.com

### **Bio-Techne Ltd**

19 Barton Lane Abingdon Science Park Abingdon, OX14 3NB, United Kingdom Phone: (44) (0) 1235 529449 Free Phone: 0800 37 34 15 Fax: (44) (0) 1235 533420 info.EMEA@bio-techne.com

### **General Contact Information**

www.novusbio.com Technical Support: nb-technical@biotechne.com Orders: nb-customerservice@bio-techne.com General: novus@novusbio.com

#### Products Related to H00007727-M01

Goat anti-Mouse IgG Secondary Antibody [HRP]
Rabbit anti-Mouse IgG (H+L) Secondary Antibody [Biotin]
Mouse IgG2b Kappa Light Chain Isotype Control (MG2b)
Recombinant Human ZNF174 GST (N-Term) Protein

#### Limitations

This product is for research use only and is not approved for use in humans or in clinical diagnosis. Primary Antibodies are guaranteed for 1 year from date of receipt.

For more information on our 100% guarantee, please visit www.novusbio.com/guarantee

Earn gift cards/discounts by submitting a review: www.novusbio.com/reviews/submit/H00007727-M01

Earn gift cards/discounts by submitting a publication using this product: www.novusbio.com/publications

www.novusbio.com

