Product Datasheet

PKC zeta Antibody (2D1) - Azide and BSA Free H00005590-M01

Unit Size: 0.1 mg

Aliquot and store at -20C or -80C. Avoid freeze-thaw cycles.

www.novusbio.com



technical@novusbio.com

Protocols, Publications, Related Products, Reviews, Research Tools and Images at: www.novusbio.com/H00005590-M01

Updated 2/21/2025 v.20.1

Earn rewards for product reviews and publications.

Submit a publication at www.novusbio.com/publications
Submit a review at www.novusbio.com/reviews/destination/H00005590-M01



H00005590-M01

PKC zeta Antibody (2D1) - Azide and BSA Free

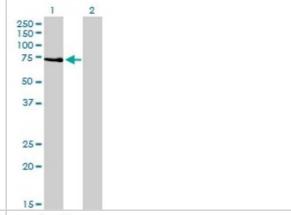
1 NO Zeta Antibody (201) - Azide and BOA i ree	
Product Information	
Unit Size	0.1 mg
Concentration	Concentrations vary lot to lot. See vial label for concentration. If unlisted please contact technical services.
Storage	Aliquot and store at -20C or -80C. Avoid freeze-thaw cycles.
Clonality	Monoclonal
Clone	2D1
Preservative	No Preservative
Isotype	IgG2b Kappa
Purity	IgG purified
Buffer	In 1x PBS, pH 7.4
Product Description	
Description	Quality control test: Antibody Reactive Against Recombinant Protein.
Host	Mouse
Gene ID	5590
Gene Symbol	PRKCZ
Species	Human
Specificity/Sensitivity	PRKCZ - protein kinase C, zeta
Immunogen	PRKCZ (AAH08058, 165 a.a. ~ 255 a.a) partial recombinant protein with GST tag. MW of the GST tag alone is 26 KDa. KLLVHKRCHGLVPLTCRKHMDSVMPSQEPPVDDKNEDADLPSEETDGIAYISS SRKHDSIKDDSEDLKPVIDGMDGIKISQGLGLQDFDLI
Notes	This product is produced by and distributed for Abnova, a company based in Taiwan.

Product Application Details	
Applications	Western Blot, ELISA, Sandwich ELISA, Knockdown Validated
Recommended Dilutions	Western Blot 1:500, ELISA, Sandwich ELISA, Knockdown Validated
Application Notes	Antibody reactivity against recombinant protein for WB. It has been used for RNAi Validation and ELISA.

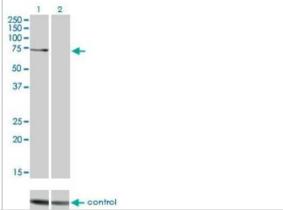


Images

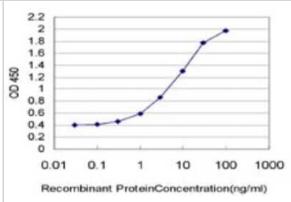
Western Blot: PKC zeta Antibody (2D1) [H00005590-M01] - Analysis of PRKCZ expression in transfected 293T cell line by PRKCZ monoclonal antibody (M01), clone 2D1.Lane 1: PRKCZ transfected lysate(67.7 KDa).Lane 2: Non-transfected lysate.



Western Blot: PKC zeta Antibody (2D1) [H00005590-M01] - Analysis of PRKCZ over-expressed 293 cell line, cotransfected with PRKCZ Validated Chimera RNAi (Cat # H00005590-R01V) (Lane 2) or non-transfected control (Lane 1). Blot probed with PRKCZ monoclonal antibody (M01) clone 2D1 (Cat # H00005590-M01). GAPDH (36.1 kDa) used as specificity and loading control.



Sandwich ELISA: PKC zeta Antibody (2D1) [H00005590-M01] - Detection limit for recombinant GST tagged PRKCZ is approximately 0.1ng/ml as a capture antibody.





Novus Biologicals USA

10730 E. Briarwood Avenue Centennial, CO 80112

USA

Phone: 303.730.1950 Toll Free: 1.888.506.6887

Fax: 303.730.1966

nb-customerservice@bio-techne.com

Bio-Techne Canada

21 Canmotor Ave Toronto, ON M8Z 4E6

Canada

Phone: 905.827.6400 Toll Free: 855.668.8722 Fax: 905.827.6402

canada.inquires@bio-techne.com

Bio-Techne Ltd

19 Barton Lane Abingdon Science Park Abingdon, OX14 3NB, United Kingdom Phone: (44) (0) 1235 529449

Free Phone: 0800 37 34 15 Fax: (44) (0) 1235 533420 info.EMEA@bio-techne.com

General Contact Information

www.novusbio.com

Technical Support: nb-technical@bio-

techne.com

Orders: nb-customerservice@bio-techne.com

General: novus@novusbio.com

Products Related to H00005590-M01

HAF007 Goat anti-Mouse IgG Secondary Antibody [HRP]

NB720-B Rabbit anti-Mouse IgG (H+L) Secondary Antibody [Biotin]

NBP1-43317-0.5mg Mouse IgG2b Kappa Light Chain Isotype Control (MG2b)
H00005590-P01-10ug Recombinant Human PKC zeta GST (N-Term) Protein

Limitations

This product is for research use only and is not approved for use in humans or in clinical diagnosis. Primary Antibodies are guaranteed for 1 year from date of receipt.

For more information on our 100% guarantee, please visit www.novusbio.com/guarantee

Earn gift cards/discounts by submitting a review: www.novusbio.com/reviews/submit/H00005590-M01

Earn gift cards/discounts by submitting a publication using this product: www.novusbio.com/publications

