# **Product Datasheet**

# NPRB/NPR2 Antibody (1E4) - Azide and BSA Free H00004882-M02

Unit Size: 0.1 mg

Aliquot and store at -20C or -80C. Avoid freeze-thaw cycles.

www.novusbio.com



technical@novusbio.com

Protocols, Publications, Related Products, Reviews, Research Tools and Images at: www.novusbio.com/H00004882-M02

Updated 2/21/2025 v.20.1

Earn rewards for product reviews and publications.

Submit a publication at www.novusbio.com/publications
Submit a review at www.novusbio.com/reviews/destination/H00004882-M02



# H00004882-M02

NPRB/NPR2 Antibody (1E4) - Azide and BSA Free


NPRB/NPR2 Antibody (1E4) - Azide and BSA Free		
Product Information		
Unit Size	0.1 mg	
Concentration	Concentrations vary lot to lot. See vial label for concentration. If unlisted please contact technical services.	
Storage	Aliquot and store at -20C or -80C. Avoid freeze-thaw cycles.	
Clonality	Monoclonal	
Clone	1E4	
Preservative	No Preservative	
Isotype	IgG2b Kappa	
Purity	IgG purified	
Buffer	In 1x PBS, pH 7.4	
Product Description		
Description	Quality control test: Antibody Reactive Against Recombinant Protein.	
Host	Mouse	
Gene ID	4882	
Gene Symbol	NPR2	
Species	Human	

Specificity/Sensitivity	NPR2 (1E4)
Immunogen	NPR2 (NP_003986.2, 131 a.a. ~ 230 a.a) partial recombinant protein with GST tag. MW of the GST tag alone is 26 KDa.  AKNDHYRTLVRTGPSAPKLGEFVVTLHGHFNWTARAALLYLDARTDDRPHYFT IEGVFEALQGSNLSVQHQVYAREPGGPEQATHFIRANGRIVYICGPL
Notes	This product is produced by and distributed for Abnova, a company based in Taiwan.
Product Application Details	
Applications	Western Blot, ELISA, Immunohistochemistry, Immunohistochemistry-Paraffin, Sandwich ELISA

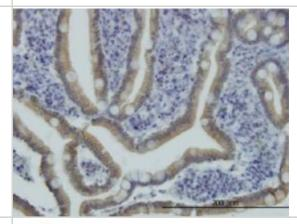
Applications	Western Blot, ELISA, Immunohistochemistry, Immunohistochemistry-Paraffin, Sandwich ELISA
Recommended Dilutions	Western Blot 1:500, ELISA, Immunohistochemistry, Immunohistochemistry- Paraffin, Sandwich ELISA
Application Notes	Antibody reactivity against recombinant protein for WB. It has been used for IHC-P and FLISA

# **Images**

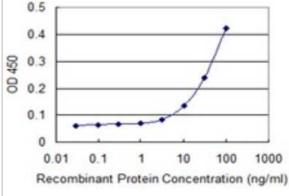
Western Blot: NPRB/NPR2 Antibody (1E4) [H00004882-M02]



Immunohistochemistry-Paraffin: NPRB/NPR2 Antibody (1E4) [H00004882-M02] - Analysis of monoclonal antibody to NPR2 on formalin-fixed paraffin-embedded human small Intestine. Antibody concentration 1 ug/ml.



Sandwich ELISA: NPRB/NPR2 Antibody (1E4) [H00004882-M02] - Detection limit for recombinant GST tagged NPR2 is 3 ng/ml as a capture antibody.





### **Novus Biologicals USA**

10730 E. Briarwood Avenue Centennial, CO 80112

USA

Phone: 303.730.1950 Toll Free: 1.888.506.6887

Fax: 303.730.1966

nb-customerservice@bio-techne.com

#### **Bio-Techne Canada**

21 Canmotor Ave Toronto, ON M8Z 4E6

Canada

Phone: 905.827.6400 Toll Free: 855.668.8722 Fax: 905.827.6402

canada.inquires@bio-techne.com

#### **Bio-Techne Ltd**

19 Barton Lane Abingdon Science Park Abingdon, OX14 3NB, United Kingdom Phone: (44) (0) 1235 529449

Free Phone: 0800 37 34 15 Fax: (44) (0) 1235 533420 info.EMEA@bio-techne.com

#### **General Contact Information**

www.novusbio.com

Technical Support: nb-technical@bio-

techne.com

Orders: nb-customerservice@bio-techne.com

General: novus@novusbio.com

# Products Related to H00004882-M02

HAF007 Goat anti-Mouse IgG Secondary Antibody [HRP]

NB720-B Rabbit anti-Mouse IgG (H+L) Secondary Antibody [Biotin]
NBP1-43317-0.5mg Mouse IgG2b Kappa Light Chain Isotype Control (MG2b)

9725-NR-050 NPRB/NPR2 [Unconjugated]

#### Limitations

This product is for research use only and is not approved for use in humans or in clinical diagnosis. Primary Antibodies are guaranteed for 1 year from date of receipt.

For more information on our 100% guarantee, please visit www.novusbio.com/guarantee

Earn gift cards/discounts by submitting a review: www.novusbio.com/reviews/submit/H00004882-M02

Earn gift cards/discounts by submitting a publication using this product: www.novusbio.com/publications

