# **Product Datasheet**

# Myosin Light Chain 2 Antibody (3B9-B4) - Azide and BSA Free H00004633-M01

Unit Size: 0.1 mg

Aliquot and store at -20C or -80C. Avoid freeze-thaw cycles.

www.novusbio.com



technical@novusbio.com

**Publications: 1** 

Protocols, Publications, Related Products, Reviews, Research Tools and Images at: www.novusbio.com/H00004633-M01

Updated 2/21/2025 v.20.1

Earn rewards for product reviews and publications.

Submit a publication at www.novusbio.com/publications Submit a review at www.novusbio.com/reviews/destination/H00004633-M01



# H00004633-M01

Myosin Light Chain 2 Antibody (3B9-B4) - Azide and BSA Free

Wyddin Eight Ghain 2 finabody (dba b+) Tizida and boft 100		
Product Information		
Unit Size	0.1 mg	
Concentration	Concentrations vary lot to lot. See vial label for concentration. If unlisted please contact technical services.	
Storage	Aliquot and store at -20C or -80C. Avoid freeze-thaw cycles.	
Clonality	Monoclonal	
Clone	3B9-B4	
Preservative	No Preservative	
Isotype	IgG1 Kappa	
Purity	IgG purified	
Buffer	In 1x PBS, pH 7.4	
Product Description		

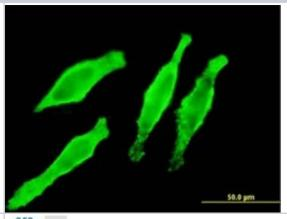
	·
Product Description	
Description	Quality control test: Antibody Reactive Against Recombinant Protein.
Host	Mouse
Gene ID	4633
Gene Symbol	MYL2
Species	Human, Rat
Specificity/Sensitivity	MYL2 - myosin, light polypeptide 2, regulatory, cardiac, slow
Immunogen	MYL2 (AAH15821.1, 1 a.a. ~ 166 a.a) full-length recombinant protein with GST tag. MW of the GST tag alone is 26 KDa.  MAPKKAKKRAGGANSNVFSMFEQTQIQEFKEAFTIMDQNRDGFIDKNDLRDTF AALGRVNVKNEEIDEMIKEAPGPINFTVFLTMFGEKLKGADPEETILNAFKVFDP EGKGVLKADYVREMLTTQAERFSKEEVDQMFAAFPPDVTGNLDYKNLVHIITH GEEKD
Notes	This product is produced by and distributed for Abnova, a company based in Taiwan.

<b>Product Application Details</b>	
Applications	Western Blot, ELISA, Immunocytochemistry/ Immunofluorescence, Immunoprecipitation, Sandwich ELISA
Recommended Dilutions	Western Blot 1:500, ELISA, Immunocytochemistry/ Immunofluorescence 1:10-1:2000, Immunoprecipitation 1:10-1:500, Sandwich ELISA 1:100-1:2000
Application Notes	Antibody reactivity against Recombinant Protein with GST tag on ELISA and WB. GST tag alone is used as a negative control.

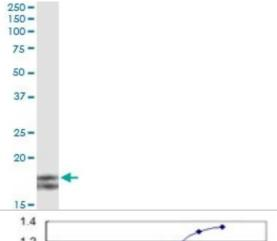


#### **Images**

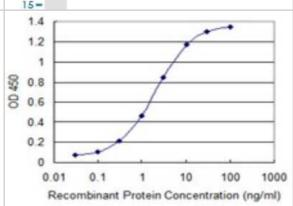
Immunocytochemistry/Immunofluorescence: Myosin Light Chain 2 Antibody (3B9-B4) [H00004633-M01] - Analysis of monoclonal antibody to MYL2 on HeLa cell . Antibody concentration 10 ug/ml.



Immunoprecipitation: Myosin Light Chain 2 Antibody (3B9-B4) [H00004633-M01] - Analysis of MYL2 transfected lysate using anti-MYL2 monoclonal antibody and Protein A Magnetic Bead, and immunoblotted with MYL2 MaxPab rabbit polyclonal antibody.



Sandwich ELISA: Myosin Light Chain 2 Antibody (3B9-B4) [H00004633-M01] - Detection limit for recombinant GST tagged MYL2 is 0.03 ng/ml as a capture antibody.



#### **Publications**

Gannon J, Doran P, Kirwan A et al. Drastic increase of myosin light chain MLC-2 in senescent skeletal muscle indicates fast-to-slow fibre transition in sarcopenia of old age. Eur J Cell Biol 88(11):685-700. 2009-11-01 [PMID: 19616867]



### Novus Biologicals USA

10730 E. Briarwood Avenue Centennial, CO 80112

USA

Phone: 303.730.1950 Toll Free: 1.888.506.6887

Fax: 303.730.1966

nb-customerservice@bio-techne.com

#### **Bio-Techne Canada**

21 Canmotor Ave Toronto, ON M8Z 4E6

Canada

Phone: 905.827.6400 Toll Free: 855.668.8722 Fax: 905.827.6402

canada.inquires@bio-techne.com

#### **Bio-Techne Ltd**

19 Barton Lane Abingdon Science Park Abingdon, OX14 3NB, United Kingdom Phone: (44) (0) 1235 529449

Free Phone: 0800 37 34 15 Fax: (44) (0) 1235 533420 info.EMEA@bio-techne.com

#### **General Contact Information**

www.novusbio.com

Technical Support: nb-technical@bio-

techne.com

Orders: nb-customerservice@bio-techne.com

General: novus@novusbio.com

## Products Related to H00004633-M01

HAF007 Goat anti-Mouse IgG Secondary Antibody [HRP]

NB720-B Rabbit anti-Mouse IgG (H+L) Secondary Antibody [Biotin]

NBP1-43319-0.5mg Mouse IgG1 Kappa Isotype Control (P3.6.2.8.1)

NBC1-18536 Recombinant Human Myosin Light Chain 2 His Protein

#### Limitations

This product is for research use only and is not approved for use in humans or in clinical diagnosis. Primary Antibodies are guaranteed for 1 year from date of receipt.

For more information on our 100% guarantee, please visit www.novusbio.com/guarantee

Earn gift cards/discounts by submitting a review: www.novusbio.com/reviews/submit/H00004633-M01

Earn gift cards/discounts by submitting a publication using this product: www.novusbio.com/publications

