Product Datasheet

Fc gamma RIIB/CD32b Antibody H00002213-B01P

Unit Size: 0.05 mg

Aliquot and store at -20C or -80C. Avoid freeze-thaw cycles.

www.novusbio.com



technical@novusbio.com

Publications: 2

Protocols, Publications, Related Products, Reviews, Research Tools and Images at: www.novusbio.com/H00002213-B01P

Updated 6/27/2023 v.20.1

Earn rewards for product reviews and publications.

Submit a publication at www.novusbio.com/publications
Submit a review at www.novusbio.com/reviews/destination/H00002213-B01P




H00002213-B01P

Fc gamma RIIB/CD32b Antibody	
0.05 mg	
Concentrations vary lot to lot. See vial label for concentration. If unlisted please contact technical services.	
Aliquot and store at -20C or -80C. Avoid freeze-thaw cycles.	
Polyclonal	
No Preservative	
IgG	
Protein A purified	
PBS (pH 7.4)	
Quality control test: Antibody reactive against mammalian transfected lysate.	
Mouse	
2213	
FCGR2B	
Human, Monkey	
FCGR2B - Fc fragment of IgG, low affinity IIb, receptor (CD32),	
FCGR2B (NP_003992.3, 1 a.a 310 a.a.) full-length human protein. MGILSFLPVLATESDWADCKSPQPWGHMLLWTAVLFLAPVAGTPAAPPKAVLK LEPQWINVLQEDSVTLTCRGTHSPESDSIQWFHNGNLIPTHTQPSYRFKANNN DSGEYTCQTGQTSLSDPVHLTVLSEWLVLQTPHLEFQEGETIVLRCHSWKDKP LVKVTFFQNGKSKKFSRSDPNFSIPQANHSHSGDYHCTGNIGYTLYSSKPVTIT VQAPSSSPMGIIVAVVTGIAVAAIVAAVVALIYCRKKRISALPGYPECREMGETLP EKPANPTNPDEADKVGAENTITYSLLMHPDALEEPDDQNRI	
This product is produced by and distributed for Abnova, a company based in Taiwan.	
Western Blot, Functional, Immunohistochemistry, Immunohistochemistry-Paraffin	
Western Blot, Immunohistochemistry, Immunohistochemistry-Paraffin, Functional	
Antibody reactivity against Recombinant Protein with GST tag on ELISA and WB and also on transfected lysate in WB. GST tag alone is used as a negative control. It has been used for IHC-P.	

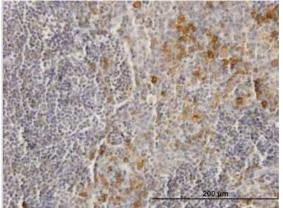




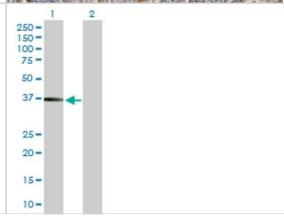
Western Blot: Fc gamma RIIB/CD32b Antibody [H00002213-B01P] - Analysis of FCGR2B expression in human spleen.



Immunohistochemistry-Paraffin: Fc gamma RIIB/CD32b Antibody [H00002213-B01P] - Analysis of purified antibody to FCGR2B on formalin-fixed paraffin-embedded human tonsil. (antibody concentration 3 ug/ml)



Western Blot: Fc gamma RIIB/CD32b Antibody [H00002213-B01P] - Analysis of FCGR2B expression in transfected 293T cell line by FCGR2B polyclonal antibody. Lane 1: FCGR2B transfected lysate(34.1 KDa). Lane 2: Non-transfected lysate.



Publications

Shang L, Smith AJ, Duan L et al. Vaccine-associated maintenance of epithelial integrity correlated with protection against virus entry. J Infect Dis 2018-02-01 [PMID: 29401315]

Smith Anthony J, Wietgrefe Stephen W, Shang Liang et al. Live simian immunodeficiency virus vaccine correlate of protection: immune complex-inhibitory Fc receptor interactions that reduce target cell availability. J Immunol. 2014-09-15 [PMID: 25143442]





Novus Biologicals USA

10730 E. Briarwood Avenue Centennial, CO 80112 USA

Phone: 303.730.1950 Toll Free: 1.888.506.6887

Fax: 303.730.1966 novus@novusbio.com

Bio-Techne Ltd

19 Barton Lane Abingdon Science Park Abingdon, OX14 3NB, United Kingdom Phone: (44) (0) 1235 529449

Free Phone: 0800 37 34 15 Fax: (44) (0) 1235 533420 info.EMEA@bio-techne.com

Bio-Techne Canada

21 Canmotor Ave Toronto, ON M8Z 4E6 Canada

Phone: 905.827.6400 Toll Free: 855.668.8722 Fax: 905.827.6402

canada.inquires@bio-techne.com

General Contact Information

www.novusbio.com

Technical Support: technical@novusbio.com

Orders: orders@novusbio.com General: novus@novusbio.com

Limitations

This product is for research use only and is not approved for use in humans or in clinical diagnosis. Primary Antibodies are guaranteed for 1 year from date of receipt.

For more information on our 100% guarantee, please visit www.novusbio.com/guarantee

Earn gift cards/discounts by submitting a review: www.novusbio.com/reviews/submit/H00002213-B01P

Earn gift cards/discounts by submitting a publication using this product: www.novusbio.com/publications

